
FURNITURE FOR BEHAVIORAL HEALTH



Designed for peace of mind

When we design furniture for some of the most difficult environments imaginable,
the first thing we do is listen. Listen to our customers' unique challenges,
their day to day needs and above all, who they need to look after.
Listening is the first step of the 'Pineapple Process', helping us to find furniture that
precisely solves the problem. If we don't have something suitable, we create it.
Innovative solutions, technical expertise and thoughtful design, we take pride in
creating furniture that's exactly fit for purpose.
Our customers get mindfully designed furniture that works effortlessly and
looks great. But much more than that, they can go to work knowing they've
done everything they can to create a calm environment.





IT ALL BEGAN IN

Our founder, William Hathorn, started our company in a workshop in London, England. Originally trading as Pine Productions, based on the popular wood we used to build our furniture, we crafted strong, durable products using traditional carpentry methods. But as our business grew and we began to provide furniture in a variety of materials for the healthcare market, the name no longer fitted. So, with a nod to our beginnings, we took a bold step and became Pineapple.

As our reputation for designing for demanding environments grew, so did demand for our products and we soon expanded into new premises, doubling our production capacity. We started creating technically advanced furniture for secure settings like mental health units and prisons, as well as lower risk spaces like hospitals, healthcare and education facilities.









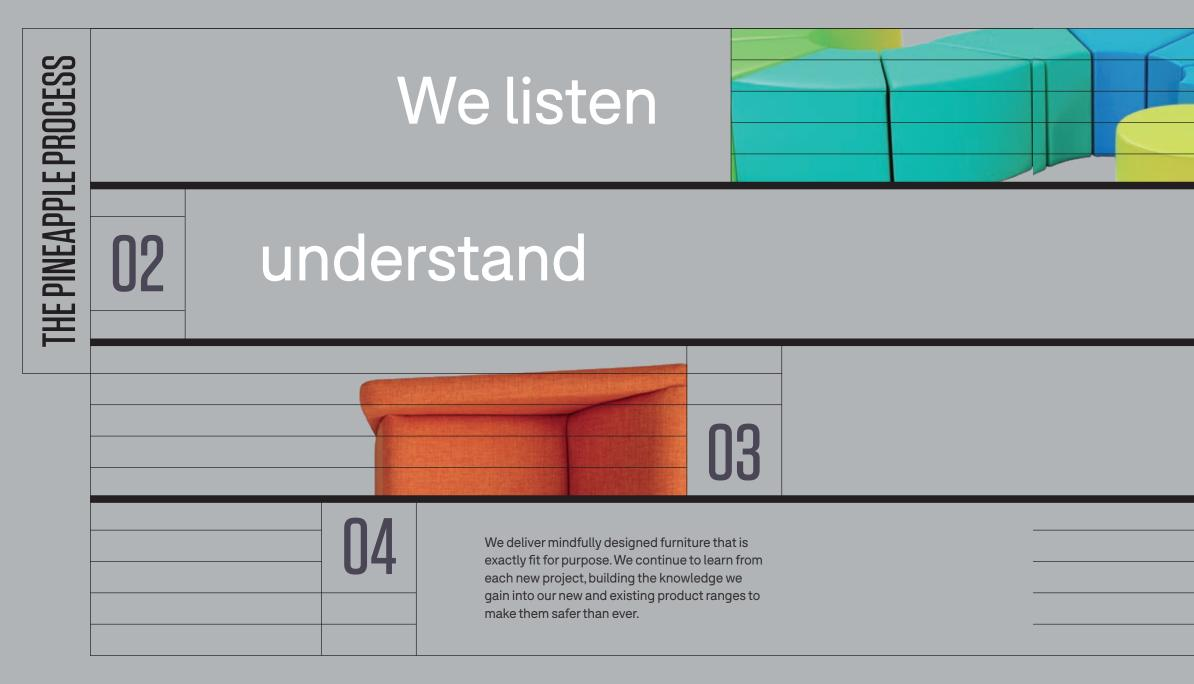



45 YEARS OF INNOVATION

We continue to create innovative furniture to deliver real-life solutions for our customers and, from initial concept right through to manufacture and delivery, we have full control of the process. All of our designs are either manufactured by us or by our carefully chosen partners who produce our furniture under license to meet our precise specification and design.

While our business is now international and our vision more ambitious than ever, we're still a family business at heart. Our work ethic and attention to detail is exactly the same as when we started in 1975.







We listen more widely and more deeply to our customers' unique set of challenges; they might be safety concerns, maintenance issues or limited space. With forty years of experience under our belts, we're good at listening and know the right questions to ask.

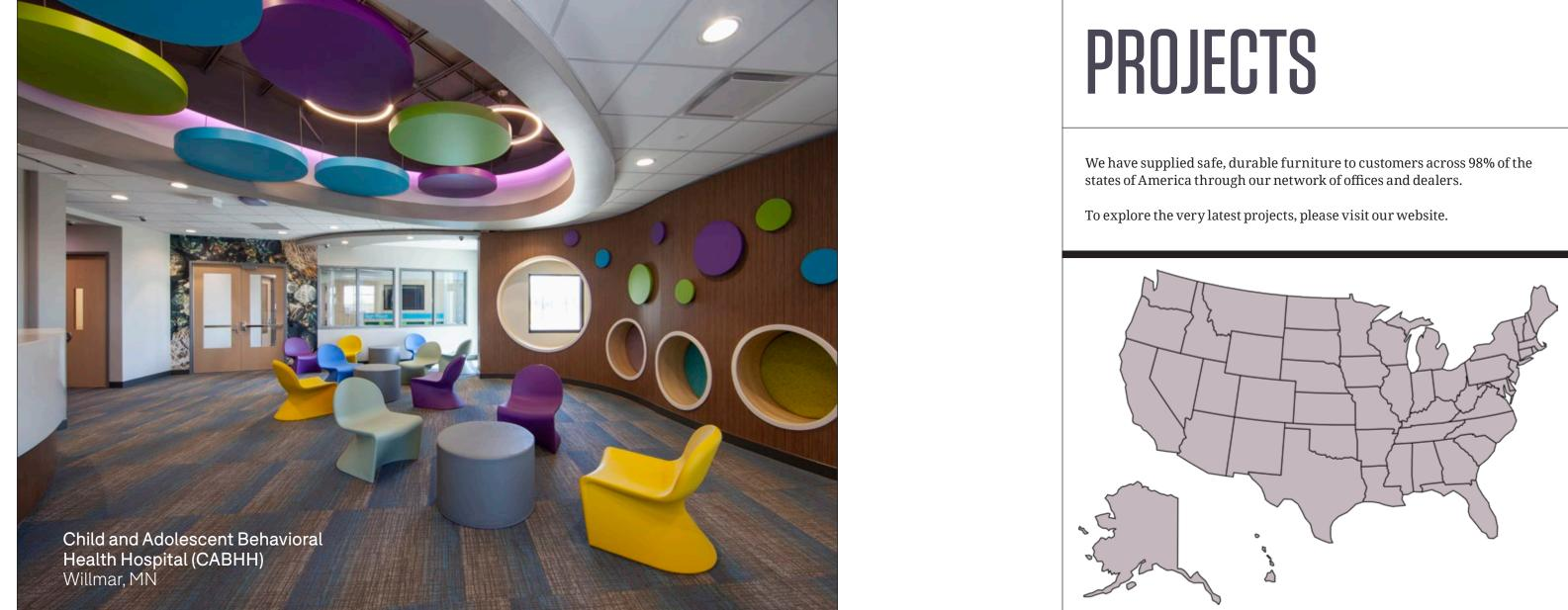
Drawing on the expertise of our Global Advisory Board and our knowledge of best practise, we identify solutions that fit each brief. Then we define exactly what your furniture needs to deliver purpose for your environment, taking physical, functional and emotional needs into account.



match

Now we understand your environment and precise needs, we can match you with the right products that will solve them. With hundreds of ranges to choose from, there is usually a solution that fits but if there isn't, we'll work with you to create one.

deliver







Our products are now available for download on Configura CET, a leading software platform for designing commercial spaces.

With this integration, customers can easily access and configure our products, ensuring a seamless experience for designers.

Look out for us on the Configura CET marketplace!

CONTENTS







SAFE & SUSTAINABLE

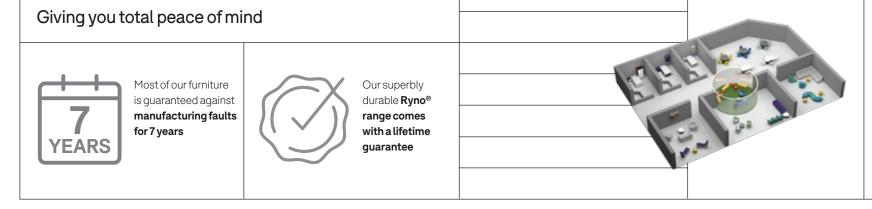
Flame-retardant	Strength tested	Environmental	
Flame-retardant to contract level, all of our upholstery and fabrics meet CAL TB 116 & 117, NFPA 260 USA. This allows you to purchase with complete confidence knowing that all our products and fabrics are fully tried and tested.	Our Ryno seating conforms to AINSI/BIFMA static load testing to a weight of at least 1,000 lbs. All of our furniture is also strength and stability tested to contract level. The picture below shows one of our sofas undergoing strength and stability testing. In this demanding test, seat and back durability is tested at least 100,000 times.	All the wood we use to build our furniture originates from responsibly managed forests. As supporters of good forest management, we use only suitably certified wood wherever possible. All our furniture is designed to last a lifetime, minimizing waste and our Ryno® range is also 100% recyclable. Our commitment to these ideals is demonstrated in our INT-COC-001353 and ISO 14001: 2015 awards, and our FSC® Chain of Custody certificate FSC-C015370. In addition, we are certified under PEFC Chain of Custody certificate INT-PEFC/ COC-001353. FSC® certified products available upon request.	

AGROGED BOLORS BUT ITS ALMAYS GREEN

GUAKANIE SERVICE

Over the past forty years we've built our business on providing the best products and service in our industry. We're proud of the strength of our products as well as the relationships we have with our customers.





Our experienced CAD design team can produce detailed, dimensioned drawings (in plan view and 3D perspective) showing layouts and options to help you create your ideal environment. 15



OUR NETWORK

USA Canada

Our growing global operation includes offices and partners around the world, ensuring that we can help customers wherever they are, whenever they need it.







New Zealand

VISIT OUR Showroom

Our showroom in Michigan provides the opportunity to experience the comfort of our products for yourself as well as making side-by-side comparisons to ensure you make the right choice.

Feel free to bring your clients along too, have a coffee and look through materials and product options before making a decision.

Book your visit

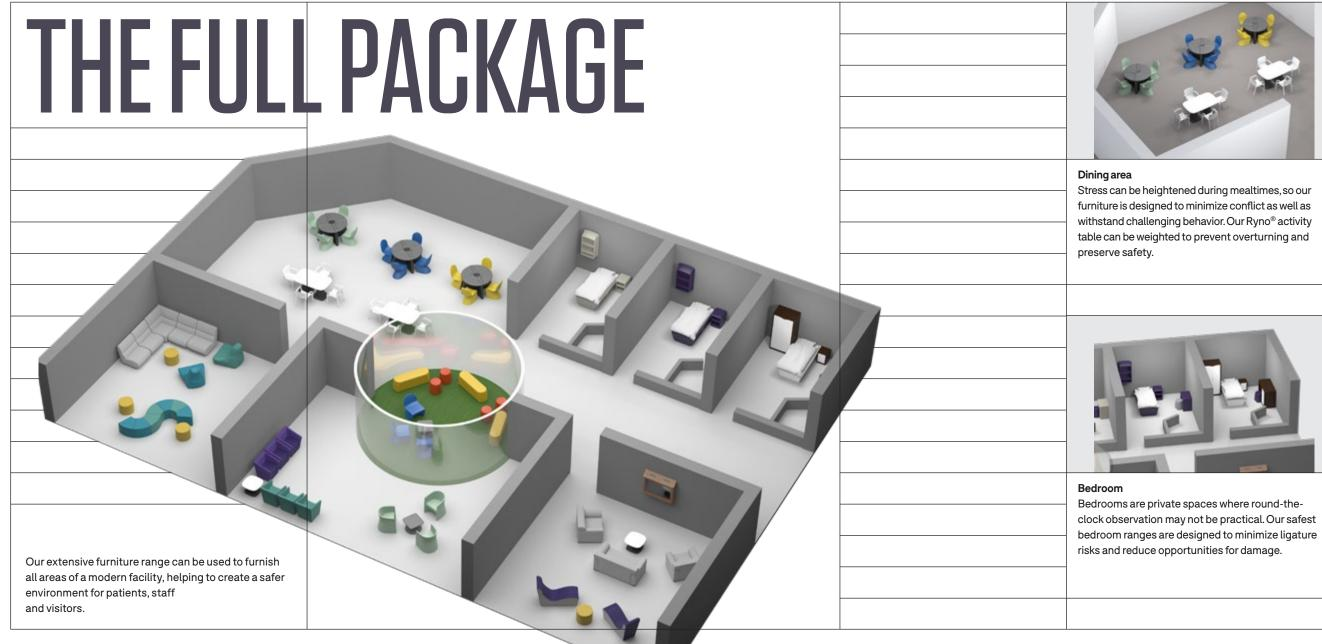



Our showroom in Michigan Call 800.496.9324 to book your visit Can't make it?



If you can't make it to see us, we can always bring furniture samples to you.

Our demonstration models are an ideal way to help our customers make the right choice when it comes to furniture.





Quiet lounge

Modular reinforced seating like our Snug Plus range can help to encourage social inclusion, while soft foam Contessa shapes and cozy Boden bean bags provide a safe space for quiet reflection.

Waiting area

Space efficient, easy-to-clean designs like Skye Plus provide comfort for visitors while enabling staff to fulfil their duties more efficiently.



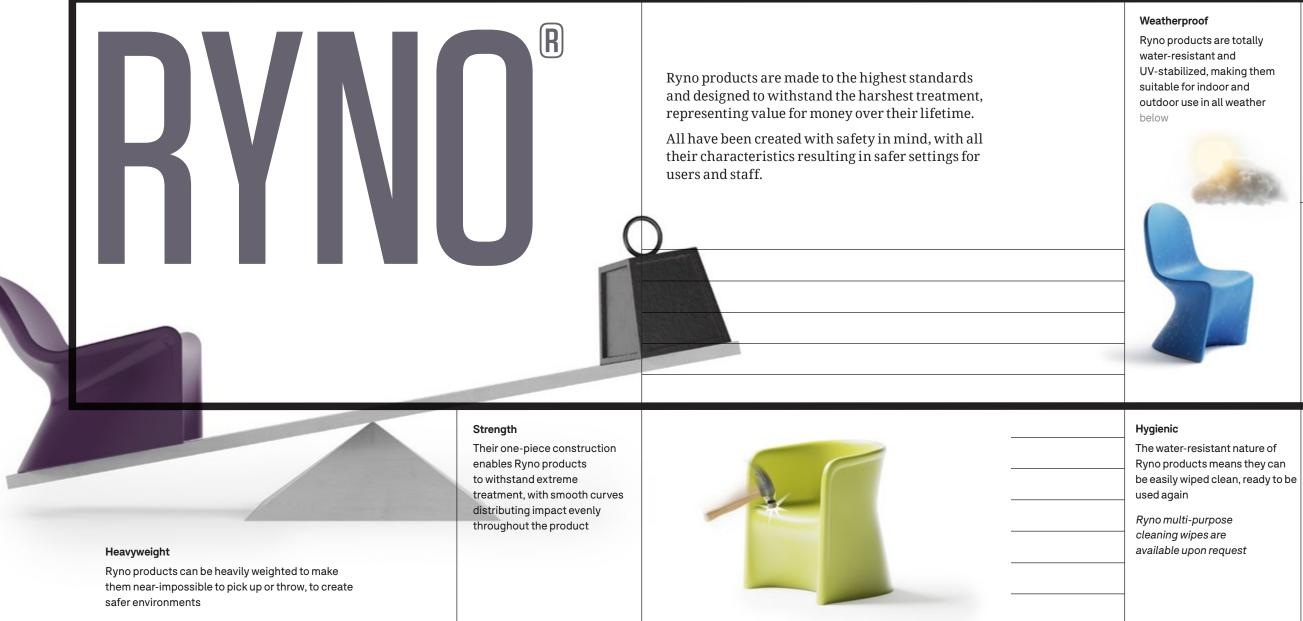
Outdoor space Products in our Ryno[®] range are totally waterresistant and UV-stabilized, and can be heavily weighted, making them a safe and durable option for outdoor spaces.



Day room

Lockable wall and floor mounted TV cabinets with durable polycarbonate screens offer protection for equipment, and there is extensive choice in our broad range of sofas.







Fastening

Using our unique hidden fastening methods, Ryno products can be secured to floors and/or walls, deterring weaponization and reducing opportunities for concealment above

Lifetime guarantee

All Ryno products are covered by a lifetime guarantee against manufacturing faults, providing additional peace of mind

Flammability

The Ryno range complies with CAL 133 and UL94 HB fire standards





RYNO® MATERIAL

Ryno products are manufactured from a unique polyethylene compound developed to create safe, durable products.



A UV-stabilizing additive protects Ryno products against the damaging effects of the sun's rays, limiting color fading and brittleness when used for extended periods outdoors.



The polymer used to make Ryno products complies with CAL 133 and UL94 HB fire standards.



Made from 100% recyclable content, when the products reach the end of their useful life, they can be returned to us, ground down into small granules and used to create new pieces of furniture, reducing their impact on the environment



seymourpowell

RYNO® COLORS

A palette of therapeutic hues

Color can play a key role in humanizing healthcare environments, which is why we enlisted the help of SeymourPowell, one of the world's leading design and innovation consultancies, to assist us in selecting a palette of therapeutic hues.

Whether the aim is to create a soothing and reassuring space or provide inclusive stimulation, our unique colors can help to achieve it.







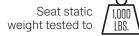


RYNO[®] TUB CHAIR

Ryno tub chair 1RYU-00

31.7"H | 26.3"W | 26.7"D Seat height: 16.9" Weight: 35 lbs.

3 QUICK ST






















KEY FEATURES

RYNO[®] ROCKER

Lifetime guarantee











OPTIONS ightarrow Can be heavily weighted to 143 lbs. to deter \rightarrow Heavyweight model (143 lbs.) ightarrow Totally waterproof and UV stabilized misuse (other weight options available) material - suitable for outdoor use \rightarrow Anti-concealment base plate ightarrow Gentle rocking motion provides \rightarrow Strength and stability tested for severe ightarrow Anti-tip stopper comfort and calm contract use ightarrow 13 versatile shell colors > Sloped arms and low back designed to \rightarrow Made with recycled content, and 100% minimize ligature risks recyclable $\textcircled{\ } \textcircled{\ } \textcircled{\ } \textcircled{\ } \textcircled{\ } \xrightarrow{\ } \textcircled{\ } \textcircled{\ } \xrightarrow{\ } \textcircled{\ } \xrightarrow{\ } Core\ colors$ \rightarrow Hygienic wipe-clean material One-piece design cannot be disassembled or weaponized

Ryno Rocker 1RYR-00

34.1" H | 29.9" W | 39" D Seat height: 17.7" Weight: 46 lbs.

3



RYNO[®] CLUB CHAIR

Ryno club chair 1RYC-00 35"H | 24"W | 24"D Seat height: 17.5" Weight: 26lbs.

3 QUICK ST

Seat static veight tested to

Lifetime guarantee
























RYNO[®] LOUNGE CHAIR

Ryno lounge chair 1RYL-00

30.7"H | 23.6"W | 29.9"D Seat height: 16.5" Weight: 31 lbs.

3 QUICK SH

Seat static weight tested to



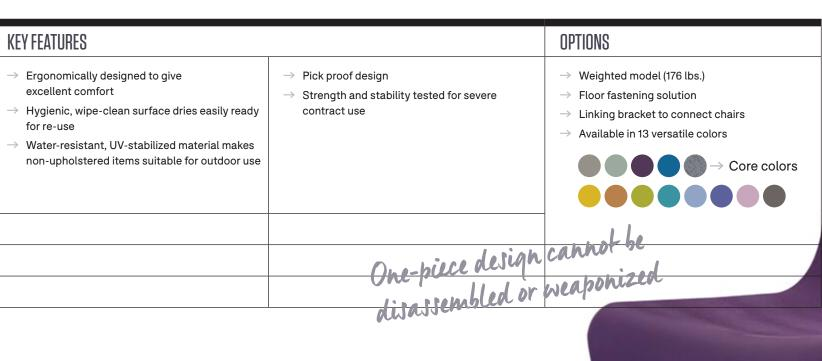
















3 **RYNO[®] COFFEE TABLE** Seat static weight tested to

Ryno coffee table 1RYF-00

16.7"H | 25.7" | 25.7"D Weight: 20 lbs.







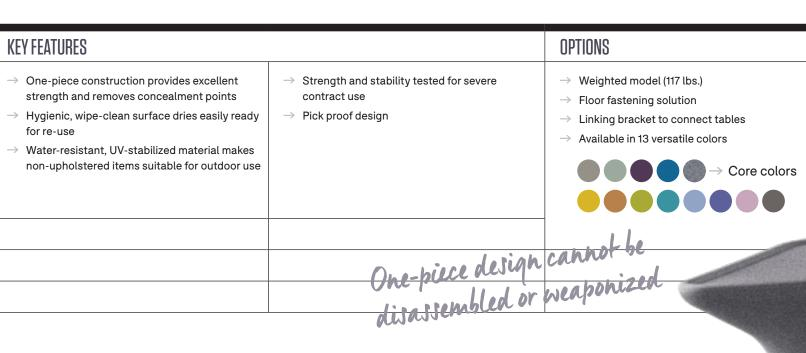


















RYNO[®] DINING CHAIR

Ryno dining chair 1RYD-00

34.6"H | 19.6"W | 24.4"D Seat height: 26" Weight: 22 lbs.

3 QUICK SH

Seat static veight tested to

Lifetime guarantee



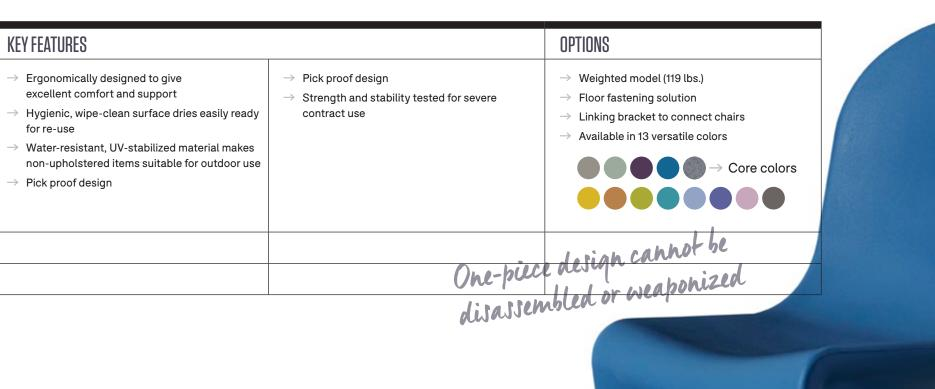
















Ryno children's chair 1RYCD-00

29.5"H | 16.5"W | 20.6"D Seat height: 18" Weight: 18 lbs.







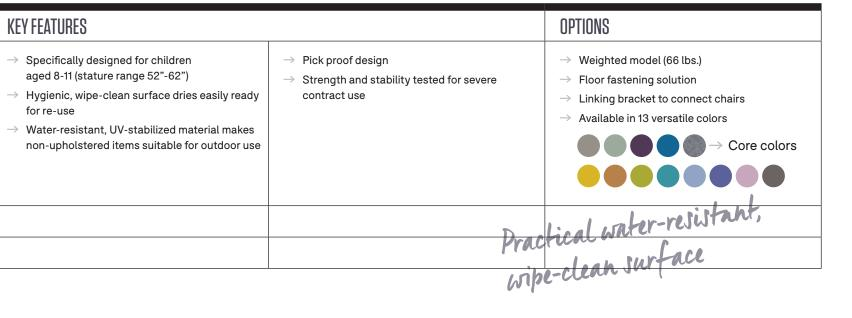














Seat static weight tested to LBS.



KEY FEATURES &	OPTIONS
 ⇒ Durable polyethylene construction provides excellent strength and cannot be weaponized unlike conventional tables ⇒ Water-resistant and UV stabilized material – ideal for outdoor use ⇒ Durable solid-grade laminate table top ⇒ Wheelchair accessible design ⇒ Hygienic, wipe-clean surface dries easily ready for re-use 	 → Anti-tamper floor fixed option → Available in 1 core color (Moonwalk Grey) and 12 other colors (minimum order quantity 12 units per color) ← Core color



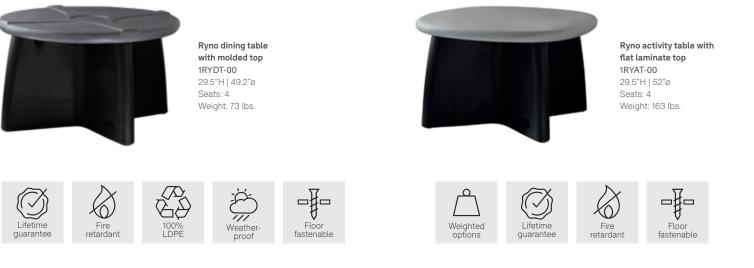




KE \rightarrow (\rightarrow \rightarrow

RYNO[®] DINING TABLES

3 QUICK ST Seat static veight tested to



KEY FEATURES		OPTIONS	
 Cruciform base design prevents conflict and passing of contraband Hygienic, wipe-clean surface dries easily ready for re-use excellent chemical resistance Pick proof design 	 → Molded top table is water-resistant and UV- stabilized, making it suitable for outdoor use → Strength and stability tested for severe contract use to 300,000 cycles 	 → Weighted models (218 lbs. // 309 lbs.) → Floor fastening solution → Activity table top available in 5 finishes, including new games top (<i>pictured</i>) (Gray PU edging on all options) (Gray PU edging on all options) 	



RYNO[®] LOVESEAT



3



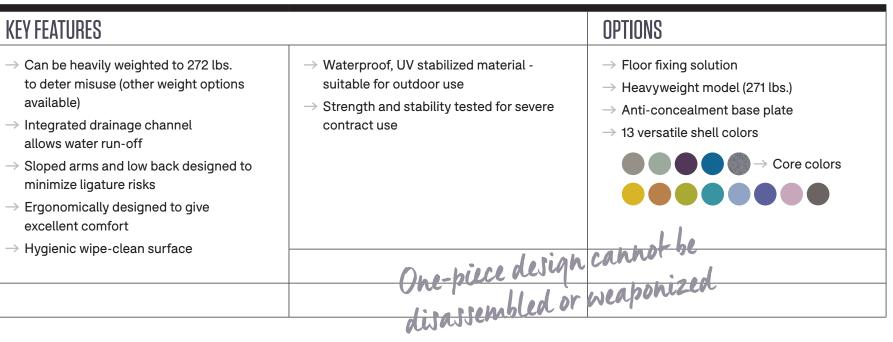












Ryno Loveseat 1RY2-123

31.8" H | 58.8" W | 26.5" D Seat height: 17.1" Weight: 77 lbs.









RYNO[®] STOOL & BENCH

Ryno stool

Weight: 11 lbs.

18.5"H | 17.5"W | 15.5"D

1RYS-00



Ryno bench

Weight: 49 lbs.

18.5"H | 55"W | 15.5"D

1RYN-00

Fire retardant

Seat static veight tested to















KEY FEATURES OPTIONS ightarrow Ergonomically designed to prevent \rightarrow Pick proof design ightarrow Weighted models (108 lbs. // 194 lbs.) stacking and to deflect rainwater ightarrow Strength and stability tested for severe ightarrow Invisible floor fastening solution contract use. Exceeded the 200,000 cycle \rightarrow Hygienic, wipe-clean surface dries easily ready \rightarrow Available in 13 versatile colors pass mark by a further 300,000 cycles for re-use $\textcircled{\ } \textcircled{\ } \textcircled{\ } \textcircled{\ } \textcircled{\ } \textcircled{\ } \xrightarrow{\ } \textcircled{\ } \textcircled{\ } \textcircled{\ } \xrightarrow{\ } \textcircled{\ } \xrightarrow{\ } Core\ colors$ \rightarrow Water-resistant, UV-stabilized material makes non-upholstered items suitable for outdoor use Provides peace of mind both indoors and out









K \rightarrow

 \rightarrow

RYNO[®] OCEANGREEN SEATING

Ryno dining chair 1RYD-02 34.6H | 19.7W | 24.4D (in) Seat height: 17.7 in Weight: Up to 119 lbs



Ryno club chair 1RYC-02 35.2H | 24.2W | 24.2D (in) Seat height: 17.7 in Weight: Up to 123 lbs



Ryno lounge chair 1RYL-02 30.7H | 23.6W | 29.9D (in) Seat height: 17.7 in Weight: Up to 176 lbs



Ryno tub chair 1RYU-02 31.7H | 26.4W | 26.8D (in) Seat height: 16.9 in Weight: Up to 181 lbs



Ryno Rocker 1RYR-00 34H | 29.9W | 39D (in) Seat height: 17.7 in Weight: Up to 143 lbs



Ryno loveseat 1RY2-123 31.9H | 58.9W | 26.5D (in) Seat height: 17.1 in Weight: Up to 271 lbs



Weight: Up to 108 lbs

Ryno bench 1RYN-02 18.5H | 17.5W | 15.6D (in)



18.5H | 55.1W | 15.5D (in) Seat height: 18.5 in Weight: Up to 194 lbs



Ryno coffee table 1RYF-02 16.7H | 25.8W | 25.8D (in) Weight: Up to 117 lbs

KEY FEATURES		OPTIONS	
 One-piece design makes products water- resistant and prevents concealment of contraband Heavily weighted as standard to deter misuse (other weight options available) 	 → Ergonomically designed to give excellent comfort → Hygienic wipe-clean material → Safely rounded corners 	→ Innovative floor fixing solutions → Linking bracket to connect chairs → Lightweight models available	





The products in this unique collection are manufactured in a single continuous piece.

This helps to create extremely durable products which, unlike traditional cabinetry, cannot be disassembled to be used as weapons.


The one-piece design also eliminates gaps, making the products totally water-resistant and preventing the concealment of contraband.





Fixed or removable restraints available with fully customizable number of fixings and locations left

Optional infill panel minimizes concealment opportunities when positioned against a wall below



Integrated clothes storage solution minimizes ligature risks right























RYNO[®] BEDROOM

Seat static veight tested to

Ryno Open wardrobe 1RYOWH-00 78.7"H | 27.4"W | 20"D Weight: 99 lbs.




Ryno Open wardrobe fully shelved 1RYOW-00 78.7"H | 27.4"W | 20"D Weight: 99 lbs.

3



Ryno Open modular storage 1RYOWS 77.9"H | 17.9"W | 20.9"D Weight: 88 lbs.





RYNO[®] BED



Seat static veight tested to









Ryno 3' bed with storage

18.9"H | 82.7"W | 39.8"D Weight: 227 lbs.



Ryno 3' bed 1RYB 18.9"H | 82.7"W | 39.8"D Weight: 243 lbs.

International Registered Design No. DM/204506



14.9"H | 80.1"W | 32"D Weight: 110 lbs.



(Water resistant







KEY FEATURES

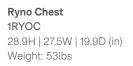
- ightarrow One-piece design makes products water-resistant and prevents concealment of contraband
- $ightarrow \,$ Tapered design maximizes floor space and aids staff access
- ightarrow Reduced-ligature design features
- ightarrow Safely rounded corners
- ightarrow Invisible floor fastening method
- $ightarrow \,$ Pick proof design
- $ightarrow\,$ Bed bug resistant material

OPTIONS \rightarrow Infill panels minimize concealment risks when positioned against a wall \rightarrow Fixed or removable restraints available with fully customizable number of fixings and locations \rightarrow 13 vibrant shell colors \leftarrow Core color



RYNO[®] OCEANGREEN BEDROOM






Ryno Desk 1RYOD 28.9H | 27.5W | 19.9D (in) Weight: 44lbs



Ryno Nightstand 1RYOB 23.4H | 15.7W | 14.9D (in) Weight: 29lbs



Ryno 3' bed 1RYB 18.9H | 82.7L | 39.8W (in) Weight: 243lbs



Ryno 3' bed with storage 1RYBS 18.9H | 82.7L | 39.8W (in) Weight: 227lbs



Ryno 2'6" Cube bed 1RYCB-FF 15H | 80.1L | 32W (in) Weight: 110lbs



Ryno Wall shelf 1RYOK 47.2H | 27.5W | 12.3D (in) Weight: 44lbs



Ryno mini wall shelf 1RYOKM 17H | 8.4W | 5.5D (in) Weight: 4.4lbs



Ryno Open wardrobe fully shelved 1RYOW-00 78.7H | 27.5W | 20D (in) Weight: 99lbs



Ryno Open wardrobe 1RYOWH-00 78.7H | 27.5W | 20D (in) Weight: 99lbs



Ryno Open modular storage 1RYOMS-00 78H | 18W | 21D (in) Weight: 88lbs

EY FEATURES		OPTIONS
 One-piece design makes products water-resistant and prevents concealment of contraband Reduced-ligature design features Hygienic wipe-clean material 	 → Sloping top and stepped-back shelves to prevent climbing → Organic textures help to create an environment that fosters recovery → Safely rounded corners 	ightarrow Hidden wall and floor fixing methods

STATEMENT OF LINE \rightarrow RYNO[®]

RYNO							6 • •
	Tub chair 1RYU-00 31.7"H 26.3"W 26.7"D Seat height: 16.9" 40 lbs. (standard) 187 lbs. (weighted)		Club chair 1RYCLC-00 35"H 24"W 24"D Seat height: 17.5" 40 lbs. (standard) 137 lbs. (weighted)		Lounge chair 1RYL-00 30.7"H 23.6"W 29.9"D Seat height: 16.5" 31 lbs. (standard) 176 lbs. (weighted)	T	Coffee table 1RYF-00 31.7"H 26.3"W 26.7"D 26 lbs. (standard) 123 lbs. (weighted)
	Dining chair 1RYD-00 34.6"H 19.6"W 24.4"D Seat height: 17.7" 26 lbs. (standard) 123 lbs. (weighted)		Children's chair 1RYCD-00 29.5"H 16.5"W 20.6"D Seat height: 14.5" 18 lbs. (standard) 66 lbs. (weighted)	-0-	Pedestal table 1RYPT-120 30"H ø 41.3" Weight: 265 lbs.		Dining table 1RYDT-00 29.5"H 49.2"ø Seating capacity: 4 77 lbs. (standard) 227 lbs. (weighted)
	Activity table 1RYAT-00 29.5"H 52"ø Seating capacity: 4 163 lbs. (standard) 304 lbs. (weighted)	7	Stool 1RYS-00 18.5"H 17.5"W 15.5"D 11 lbs. (standard) 108 lbs. (weighted)		Bench 1RYN-00 18.5"H 55"W 15.5"D 44 lbs. (standard) 179 lbs. (weighted)		

R



RYNO B	YNO BEDROOM						
	Bed 1RYB 18.9"H 82.7"W 39.8"D Weight: 243 lbs.		Bed with storage 1RYBS 18.9"H 82.7"W 39.8"D Weight: 227 lbs.		Infill strips 1RYBI-LH/ 1RYBI-RH 18"H 5.5"W 3"D		Ryno Boxbett 1RYCB 14.9"H 80.1"W 32"D Weight: 110 lbs.
	Nightstand (Open) 1RYOBS 23.4"H 15.7"W 13.8"D Weight: 29 lbs.		Chest (Open) 1RYOC 29"H 27.5"W 20"D Weight: 53 lbs.		Desk (Open) 1RYOD 29"H 27.5"W 20"D Weight: 44 lbs.	P	Wall shelf (Open) 1RYOK 47.2"H 27.5"W 12.3"D Weight: 44 lbs.
	Ryno mini wall shelf 1RYOKM 17"H 8.4"W 5.5"D Weight: 4.4 lbs.		Ryno Open wardrobe 1RYOWH-00 77.9"H 17.9"W 20.9"D Weight: 88 lbs.		Ryno Open wardrobe fully shelved 1RYOW-00 78.7"H 27.4"W 20"D Weight: 99 lbs.		Ryno Open modular storage 1RYOWS 78.7"H 21.5"W 20.9"D Weight: 88 lbs.

63





SOFT SEATING **BLENDING DURARIF SEATING WITH** COMFORTABLE **IIPHNI STFRV**

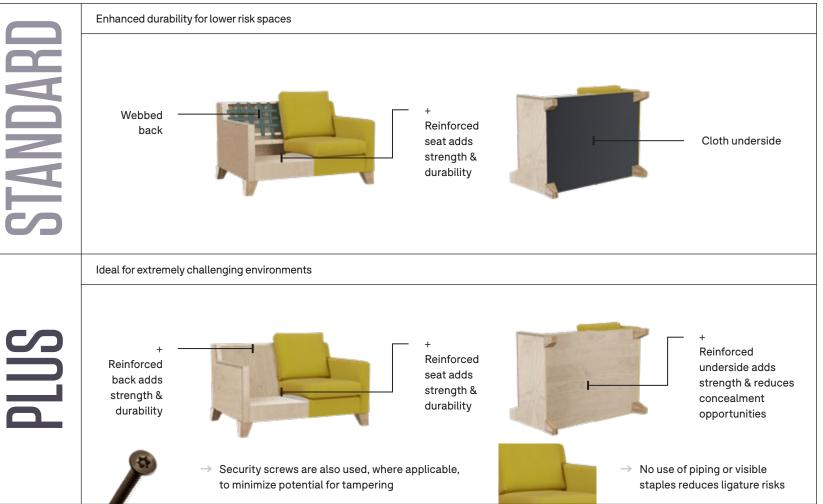
UNRIVALLED REINFORCEMENT



Our sofa ranges come in a variety of shapes, sizes and fabric choices but it is their reinforcement that really sets them apart.

All products are strength tested for severe non-domestic use

STANDARD VS PLUS?





0

Seat static weight tested to



Domus Plus chair 1DUP1-100 30.3"H | 28.7"W | 27.5"D Seat height: 18.5" Weight: 99 lbs.



Domus Plus loveseat 1DUP2-100 30.3"H | 53.5"W | 27.5"D Seat height: 18.5" Weight: 187.5 lbs.

Also available without slots

EY FEATURES	OPTIONS	
 Fully enclosed base to minimize concealment opportunities Immensely strong 1" veneered plywood construction Seat platform rebated into back for additional strength Heavyweight to deter mishandling 	 → Also available as standard model → Removable seat cushion for easy cleaning → Available with or without slots → Wide choice of water-resistant upholstery 	



SKYE PLUS	9	Seat static weight tested to	0 1100 LBS.



KEY FEATURES

- → Strong plywood frame with additional reinforcement ensures maximum strength
- ightarrow Tapered base design to make standing easier
- $ightarrow\,$ Compact design and small
- footprint maximizes space
- ightarrow Heavyweight to deter mishandling

OPTIONS

- $ightarrow\,$ Also available as standard model
- ightarrow Plinth base
- ightarrow Wide choice of water-resistant upholstery



Optional plinth base prevents dust and dirt from gathering underneath



0



Zen Plus chair 1ZENP1-400 39.4"H | 23.6"W | 58.5"D Weight: 135.5 lbs.



Zen Plus duo chair 1ZENDP-400 39.4"H | 23.6"W | 39"D Weight: 91.5 lbs.



Zen Plus armchair 1ZENP1-500 39.3"H | 28."W | 43.3"D Weight: 110 lbs.



Zen Plus duo footstool* 1ZENDSP-400 17.7"H | 21.3"W | 21.5"D Weight: 50.5 lbs.

*recommended for use with Zen Duo chair

KEY FEATURES

- → Plywood reinforcement, including a fully enclosed base to prevent concealment
- → Designed to prevent rapid standing motion, creating a safer and calmer environment
- → Smoothly reclined shape prevents pressure points and provides comfort
- ightarrow Weighted to deter mishandling

OPTIONS

- ightarrow Also available as standard model
- ightarrow Dual fabrics for added personalization
- ightarrow Wide choice of water-resistant upholstery



Perfect for areas of calm, rest and relaxation



75

Seat static veight tested to






ZEN PLUS ROCKER

2



Zen Plus rocker chair 1ZENRP1-400 40"H | 26"W | 44"D Weight: 130 lbs.











DOORNE PLUS

0

Doorne Plus single 1DRMP1-400 17.7"H | 17.7"W | 17.7"D Seat height: 17.7" Weight: 20.9 lbs.



Doorne double 1DRMP2-400

17.7"H | 35.4"W | 17.7"D Seat height: 17.7" Weight: 35.2 lbs.



Doorne **45°** curved 1DRMP3-400 17.7"H | 28.7"W | 17.7"D Seat height: 17.7" Weight: 25.3 lbs.

EY FEATURES	OPTIONS	
Versatile modular design helps you make the most of your space Can be used individually or in multiples Plinth base to prevent dust and dirt gathering underneath Furniture glides prevent damage to floor when being moved	 → Also available without added weight → Wide choice of water-resistant upholstery 	Plinth base prevents dust and dirt from gathering underneat



SNUG PLUS



Snug Plus chair 1SGP1-400 34.6"H | 35.4"W | 38.6"D Seat height: 15.7" Weight: 88 lbs.



2

Snug Plus footstool 1SGPS-400 15.7"H | 35.4"W | 35.4"D Weight: 58.5 lbs.



Snug Plus corner chair 1SGPC1-400 34.6"H | 38.6"W | 38.6"D Seat height: 15.7" Weight: 116.5 lbs.

FEATURES	OPTIONS		
lywood reinforcement, including a fully nclosed base to prevent concealment ersatile modular design helps you nake the most of your space	 → Also available as standard model → Wide choice of water-resistant upholstery 	sumptuous	
romotes social inclusion ow overall height provides learer sight lines for staff lo-arm design aides de-escalation ixed seat and back cushions	comfort reinforc	sumptuous with durable ement	
			<

Seat static weight tested to



 \cap

Seat static 440 weight tested to LBS.

OHIO PLUS



Ohio Plus chair 10P1-400 33.4"H | 22.8"W | 33.8"D Seat height: 18.9" Weight: 84 lbs.



Ohio Plus curved - wide front 10PC1-500

33.4"H | 40.5"W | 33.8"D Seat height: 18.9" Weight: 55 lbs.

2



Ohio Plus curved - narrow front 10PC1-400 33.4"H | 40.5"W | 33.8"D Seat height: 18.9" Weight: 60.5 lbs.



Ohio Plus coffee table 10PF-400 16.5"H | 32.6"W | 32.6"D Weight: 75 lbs.

KEY FEATURES

- \rightarrow Plywood reinforcement, including a fully enclosed base to prevent concealment
- ightarrow Versatile modular design helps you make the most of your space
- → Reduced ligature solid ski feet protect flooring and facilitate movement
- ightarrow Gap between unit and floor allows for inspections and cleaning
- ightarrow Fixed seat and back cushions


OPTIONS

- ightarrow Also available as standard model
- ightarrow Open ski feet
- ightarrow Linking bracket to connect items
- $\,
 ightarrow \,$ Wide choice of water-resistant upholstery



OHIO PLUS	0	
-----------	---	--







Seat static veight tested to

PURL PLUS



Purl Plus low back armchair 1PULP1-400 34.3"H | 27.6"W | 30.7"D Seat Height: 18.9" Weight: 83.8 lbs.



Purl Plus low back loveseat 1PULP2-400

0

34.3"H | 46.9"W | 30.7"D Seat Height: 18.9" Weight: 115.7 lbs.



Purl Plus high back armchair 1PUHP1-400 42.1"H | 27.6"W | 30.7"D Seat Height: 18.9" Weight: 90.4 lbs.



Purl Plus high back loveseat 1PUHP2-400 42.1"H | 46.9"W | 30.7"D Seat Height: 18.9" Weight: 124.6 lbs.

Y	FF	ΔT	UR	FS
	I L	HI.	UII	LU

- → Plywood reinforcement, including a fully enclosed base to prevent concealment
- $\rightarrow~$ Wrap-around design of the seat back gives great comfort and support for users
- → Seat height designed to help those with reduced mobility
 - those with reduced mobility
- $ightarrow\,$ Fixed seat base to deter misuse
- $\rightarrow~{\rm Chrome}~{\rm metal}$ feet give a modern and clean appearance

OPTIONS

- $ightarrow\,$ Also available as standard model
- ightarrow Wide choice of water-resistant upholstery

Reinforcement provides added durability







SIGMA PLUS







Sigma Plus tub chair 1SIGP1-400 31.5"H | 31.5"W | 27.9"D Seat Height: 17.3" Weight: 79.4 lbs.



Sigma Plus loveseat 1SIGP2-400 31.5"H | 53.1"W | 27.9"D Seat Height: 17.3" Weight: 112.4 lbs.

KEY FEATURES

- ightarrow Plywood reinforcement, including a fully enclosed base to prevent concealment
- ightarrow Wrap-around design of the seat back gives great comfort and support for users
- $ightarrow\,$ Compact footprint helps you make the most of your available space
- ightarrow Double top-stitched seams for strength and appearance
- ightarrow Fixed seat base to deter misuse

OPTIONS

- ightarrow Also available as standard model
- ightarrow Wide choice of water-resistant upholstery



1 we have with
Fully enclosed base with
in accessible through
prevent tampering
preser

DLUS	Reinf rangu to be to de
Our most popular sofa range incorporates features to improve both safety and practicality.	



Reinforcement makes this ange as strong as you need it o be as well as adding weight o deter misuse above



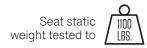
Optional 'zero depth' seams minimize opportunities for concealing medication or contraband left Optional plinth base prevents dust and dirt from gathering underneath above





MAGNA PLUS







Magna Plus chair 1MA1-400 31"H | 38.1"W | 33.8"D Seat height: 16.5"



Magna Plus 3-seater 1MA3-400 31"H | 80"W | 33.8"D Seat height: 16.5"



Magna Plus loveseat 1MA2-400 31"H | 58"W | 33.8"D

Seat height: 16.5"

Reinforced sofa with optional anti-concealment seams **KEY FEATURES** OPTIONS \rightarrow Plywood reinforcement, including a fully \rightarrow Also available as standard model enclosed base to prevent concealment \rightarrow 'Zero depth' seams minimize concealment \rightarrow Fully enclosed base to prevent concealment opportunities (Plus model only) ightarrow Fixed seat and back cushions ightarrow Plinth base to prevent misuse ightarrow Wide choice of water-resistant upholstery











HELIX PLUS





2

Helix Plus 3-seater 1HLX3-400 35"H | 78"W | 38.2"D Seat height: 17.7"



Helix Plus loveseat 1HLX2-400 35"H | 59"W | 38.2"D Seat height: 17.7"

Plywood reinforcement, including a fully enclosed base to prevent concealment Wrap-around arm design provides comfort and support Removable seat and back cushions for easy cleaning	OPTIONS → Also available as standard model → Wide choice of water-resistant upholstery	Reinforcement provides added durability	

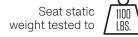
0

Seat static 440 weight tested to LBS.



ORR PLUS

0





Orr Plus chair 1OR1-400 33.4"H | 27.9"W | 34.2"D Seat height: 17.3"



Orr Plus 3-seater 1OR3-400 33.4"H | 69.6"W | 34.2"D Seat height: 17.3"



Orr Plus loveseat 1OR2-400 33.4"H | 48.8"W | 34.2"D Seat height: 17.3"



ORR PLUS CORNER

0

Seat static veight tested to





Orr Plus Corner unit 2-seater left arm and 2-seater right arm 10C2L2R-400 33.4"H | 81.5"W | 81.5"D Seat height: 17.3"



Orr Plus Corner unit 2-seater left arm and 3-seater right arm 10C2L3R-400 33.4"H | 101.9"W | 81.5"D Seat height: 17.3"



Orr Plus Corner unit 3-seater left arm and 2-seater right arm 10C3L2R-400 33.4"H | 81.5"W | 101.9"D Seat height: 17.3"



Orr Plus Corner unit 3-seater left arm and 3-seater right arm 10C3L3R-400 33.4"H | 101.9"W | 101.9"D Seat height: 17.3"

KEY FEATURES

- ightarrow Versatile layouts to suit your space
- \rightarrow Plywood reinforcement, including a fully enclosed base to prevent concealment
- ightarrow Removable seat and back cushions for easy cleaning
- \rightarrow Slim arm maximizes seating capacity
- $ightarrow\,$ Gap between unit and floor allows
- for inspections and cleaning

OPTIONS

- \rightarrow Also available as standard model
- \rightarrow Wide choice of water-resistant upholstery
- ightarrow Feet available in Natural and Walnut finish



Reinforcement provides added durability



RUBUS PLUS

2





Rubus Plus chair 1**RS1-400** 35"H | 46"W | 37"D Seat height: 17.5"



Rubus Plus 3-seater 1RS3-400 35"H | 78.7"W | 37"D Seat height: 17.5"



Rubus Plus loveseat 1RS2-400 35"H | 67.7"W | 37"D Seat height: 17.5"

KEY FEATURES	OPTIONS		
 → Plywood reinforcement, including a fully enclosed base to prevent concealment → Removable seat cushions for easy cleaning → Stylish chrome feet 	 Also available as standard model Wide choice of water-resistant upholstery Rinforce added di 	ment provides trability	



REEF PLUS	0	Seat static weight tested to LBS.
-----------	---	---

Reef Plus 3-seater 1RF3-400 35.4"H | 74.2"W | 36.6"D Seat height: 17.7"

EY FEATURES	OPTIONS		
 Plywood reinforcement, including a fully enclosed base to prevent concealment Armless design assists de-escalation practices and reduces likelihood of damage 	 → Also available as standard model → Wide choice of water-resistant upholstery → Feet available in Natural and Walnut finish Rinfo 	rcement provides durability	



/ FEATURES	OPTIONS	
Plywood reinforcement for added strength Removable seat allows thorough inspection and cleaning Seat and back are securely locked in place during use	→ Wide choice of water-resistant upholstery	emovable seat allows horough inspection and cleaning



CODA	2	Seat static weight tested to	C 110 LBS







Coda armchair 1CDA1-900 32"H | 37.2"W | 31.4"D Seat height: 17.7"



Coda 3-seater 1CDA3-900 32"H | 78.7"W | 31.4"D Seat height: 17.7"

Coda Loveseat 1CDA2-900 32"H | 60.8"W | 31.4"D Seat height: 17.7"




- concealment and make inspection safer
- dirt-traps and can be thoroughly cleaned
- resistant to moisture from cleaning

OPTIONS

- ightarrow Available in 2-tone upholstered finish
- ightarrow Wide choice of water-resistant upholstery











LEVO REDUCED-LIGATURE RECLINER



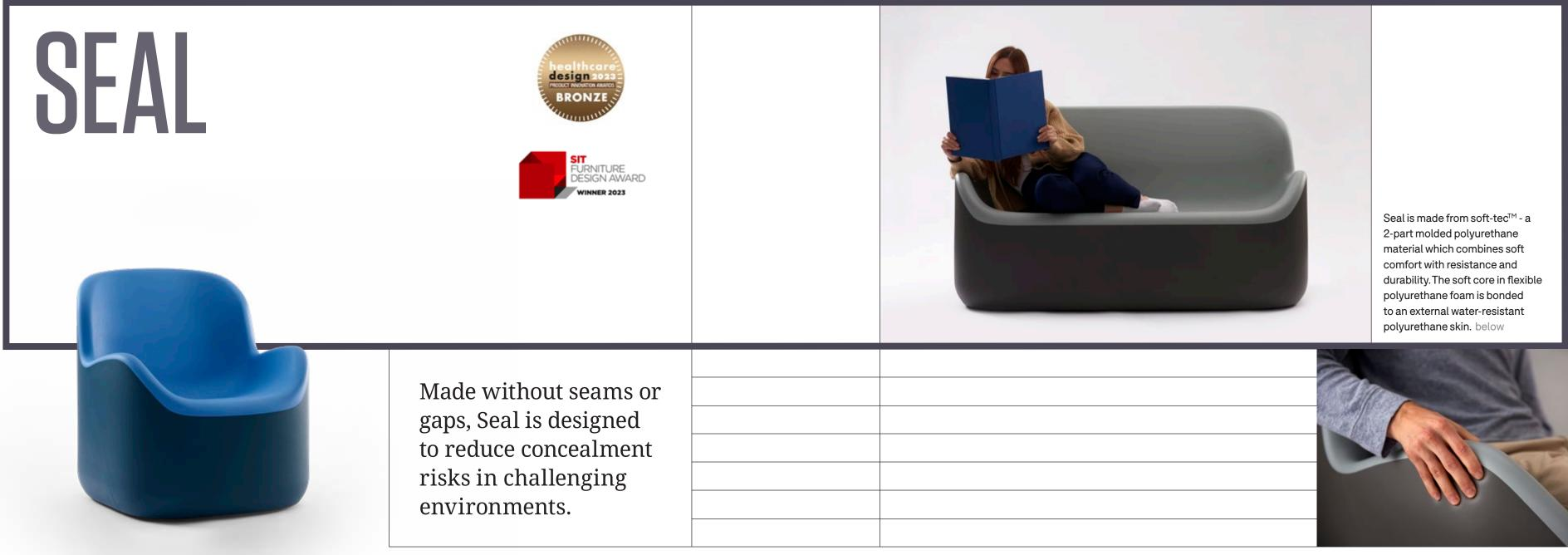
Levo reduced-ligature recliner Standard weight (198lb): 1LV1-00 Added weight (295lb): 1LV1-134

Upright dimensions: 48.4H | 33.5W | 50.5D (in)

Reclined dimensions: 34.7H | 33.5W | 72.2D (in)

A comfortable, safe solution for Mental Health Crisis Assessment Services

 Reclining motion is controlled with body weight - no controls or power required Inaccessible internal mechanism designed to minimize ligature risks The generous width seat provides comfort during long periods of sitting and sleeping The high-back design offers head and neck support Robust and hygienic polyethylene base Base is made from 100% recyclable materials Available with additional weighting (295lb) Arms and base available in 13 versatile colors Output the state of the sta	EY FEATURES	OPTIONS
	 Inaccessible internal mechanism designed to minimize ligature risks The generous width seat provides comfort during long periods of sitting and sleeping The high-back design offers head and neck support Robust and hygienic polyethylene base 	 → Seat and back available in a wide range of water-resistant upholstery → Arms and base available in 13 versatile colors





SEAL ANTI-CONCEALMENT

QUICK SH 2





Seal anti-concealment chair 1SAS1-70 33.1"H | 29.5"W | 27.6"D Unweighted 57.3 lbs.



Seal anti-concealment loveseat 1SAS2-90 33.1"H | 59.1"W | 27.6"D Unweighted 99.2 lbs.

Designed without seams to prevent concealment and provide water resistance

KEY FEATURES

- ightarrow Designed without seams or gaps to minimize concealment opportunities
- \rightarrow Anti-concealment base with
- non-accessible fixings
- ightarrow Subtle arms support staff in safe de-escalation practices
- ightarrow Water-resistant, hygienic outer skin which can be easily cleaned and dried for re-use





KORGEN

Korgen is a welcoming, versatile seating range which is suitable for both interior and exterior spaces



Korgen is made from waterresistant, UV-stabilized materials which makes it perfect for outdoor use left



 \cap

KORGEN

2

Seat static 700 weight tested to LBS.



Korgen chair 1KGG1/1KGB1 33.7"H | 21.3"W | 24.6"D Weight: 33.1 lbs.



Korgen 2-seater 1KGG2/1KGB2 33.7"H | 42.6"W | 24.6"D Weight: 57.3 lbs.



Korgen 3-seater 1KGG3 / 1KGB3 33.7"H | 63.8"W | 24.6"D Weight: 81.6 lbs.



Korgen 2-seater (any position) 1KGG1-TT 33.7"H | 42.6"W | 24.6"D Weight: 57.3 lbs.



Korgen 3-seater (any position) 1KGG2-TT 33.7"H | 63.8"W | 24.6"D Weight: 81.6 lbs.

EY FEATURES	OPTIONS	
Extremely strong 45mm powdercoated steel tube frame Totally water-resistant and UV stabilized for outdoor use Anti-bacterial additive and tested for Coronavirus resistance No crevices for dirt to be trapped	 → Armrests for additional support (can be applied to one or both sides) → Compact laminate table provides space for belongings and encourages social distancing → Available with floor fixing kit for additional security 	 → Choose from 2 frame colors → Choose from 2 core seat colors or 8 other colors → Core colors → Core colors



0





Boden bean bag chair 1**BOCHAIR1-100** 35.4"H | 39.3"W | 41.3"D Weight: 15.5 lbs.



Boden bean bag 1BO1-100 31.4"H | 35.4"W | 35.4"D Weight: 15.5 lbs.



Boden extra-large bean bag 1BO1-200 22"H | 55.1"W | 55.1"D Weight: 32 lbs.



Boden donut beanbag **1BODONUT1-100** 25.5"H | 53.1"W | 53.1"D Weight: 59.5 lbs.

FEATURES	OPTIONS	Elame-retardant
Double-stitched seams and non-accessible zips prevent tampering	ightarrow Wide choice of water-resistant upholstery (we recommend dark colored vinyl)	Flame-retardant filling and exterior
Flame-retardant filling gives the bean bags their shape and comfort		
Internal seam lining provides an extra layer of protection		



BODEN ROCKER



Boden Rocker 1BO1-600 30.3"H | 51.1"W | 53.1"D Weight: 88 lbs.

E	Y FEATURES		OPTIONS
>	Gentle, controllable vestibular stimulation provides comfort and calm	ightarrow Large size and weight prevents the beanbag being picked up	→ Wide choice of water-resistant upholstery (we recommend dark colored vinyl)
÷	Donut shape provides a reassuring feeling of wrap-around contact	ightarrow Recycled plastic base which is textured to provide grip and prevent the product moving	
>	Close to the ground seating position provides a feeling of safety	along the floor $ ightarrow$ Made from 64% recycled content, contributing	
>	Raised back offers head and neck support	to a 72% reduction in CO2 emissions	



CONTES	SSA			0	Seat static 500 weight tested to LBS.
	Contessa cube 1COFC-100 18.1°H 22.6°W 22.6°D Weight: 19.8 lbs.		Contessa caterpillar 1COFCAT-100 18.1"H 22.6"ø Weight: 12.1 lbs.		Contessa cuboid 1COFCUB-100 18.1"H 45.2"W 22.6"D Weight: 41.8 lbs.
	Contessa drum 1COFD-100 18.1"H 22.6"ø Weight: 16.5 lbs.		Contessa 90° curve 1COF90-100 18.1"H 32"W 22.6"D Weight: 34 lbs.		Contessa 45° curve 1COF45-100 18.1"H 26"W 22.6"D Weight: 15.4 lbs.
	Contessa extra-large drum 1COFD-300 19.6"H 29.5"ø Weight: 52 lbs.		Contessa extra-large cube 1COFC-400 19.6"H 23.6"W 23.6"D Weight: 43 lbs.		
KEY FEATURES		OPTIONS			
 → All foam constr internal frame → Zip heads remo to prevent tam 	for safety oved and oversewn		vater-resistant upholstery dark colored vinyl)	NHR Foam	

 \rightarrow Strong stitched seams

fire-resistant core



CASCADE

0





Cascade low back chair 1CASL-100 36.6"H | 23.6"W | 36.2"D Seat height: 16.9" Weight: 105.8 lbs.



Cascade low back calm chair 1CASCL-100 36.6"H | 26.4"W | 41.3"D Seat height: 16.9" Weight: 112.4 lbs.

KEY FEATURES	OPTIONS	
 → All foam construction with no internal frame for safety → Zip heads removed and oversewn to prevent tampering → Strong stitched seams → Wedge at the front of the Calm chair to aid de-escalation 	→ Wide choice of water-resistant upholstery (we recommend dark colored vinyl)	Strong stitched seams

CASCADE PLUS

2



KEY FEATURES

- \rightarrow Strong anti-vandal, tear-resistant material
- $ightarrow\,$ Fully welded seams (no stitching or
- zips) for water resistance, hygiene and anti-tamper benefits
- \rightarrow All foam construction with no internal frame for safety
- ightarrow Wedge at the front of the Calm chair to aid de-escalation

OPTIONS

 \rightarrow Available in four versatile colors




Anti-vandal cover with water-resistant seams







Vee armchair 1VE1-200



H	h.
L	

0

32.6"H | 22.2"W | 25.2"D Seat height 18.1" Weight: 21 lbs.



Vee side chair 1VE1-100 32.6"H | 19.3"W | 25.2"D Seat height 18.1" Weight: 17.5 lbs.




Vee Hijena armchair 1VH1-400 32.6"H | 19.3"W | 25.2"D Seat height 18.1" Weight: 22 lbs.

Seat static veight tested to









CADREGA LOUNGE

0



Cadrega lounge low back chair 1CGL1-400 33.4"H | 23.6"W | 25.9"D Seat height 19.2" Weight: 22 lbs.



Cadrega lounge high back chair 1CGH1-400 47.2"H | 23.6"W | 25.9"D Seat height 19.2" Weight: 25.3 lbs.



Cadrega lounge bariatric chair 1CGB1-200 39.9"H | 34.2"W | 25.9"D Seat height 19.2" Weight: 35.2 lbs.



Cadrega lounge footstool 1CGF-100 11.8"H | 20"W | 12.5"D Weight: 6.6lbs

FEATURES	OPTIONS	
Versatile seating range with minimalist design ethos Hygiene-gap between seat and back o prevent dirt and dust gathering Solid birch legs and frame Strength and stability tested to BS EN 16139:2013 level 2	 → Available with pressure relieving foam to reduce the risk of pressure ulcers → Wide choice of water-resistant upholstery 	Hygiene-gap between seat and back to prevent dirt and dust gathering



M	IL	E

0



Smile high back chair 1SZH1-118 46.3"H | 32.3"W | 28.3"D Seat height: 15.7" Weight: 88.2 lbs.

High back offers support & privacy

KEY FEATURES SMILE

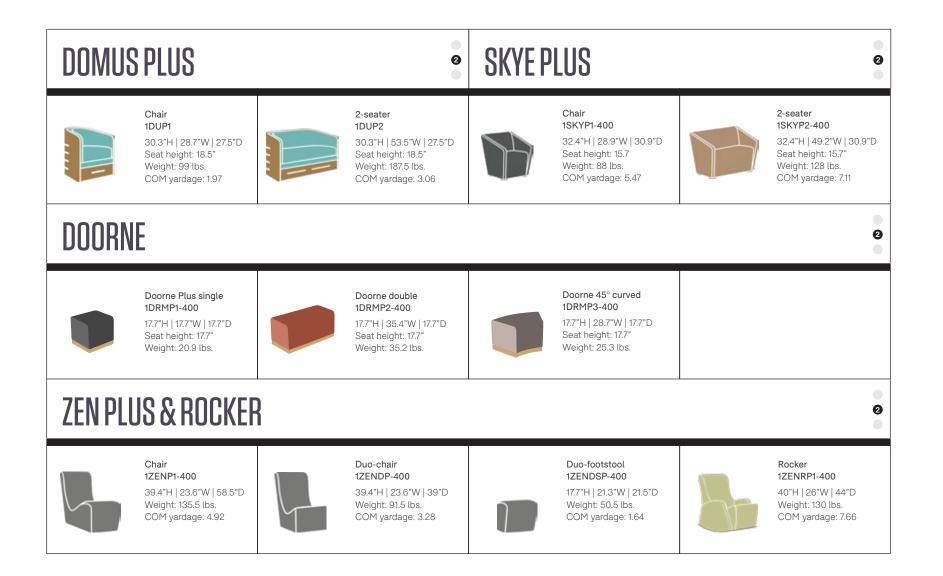
- ightarrow Subtle wings provide comfort and privacy
- ightarrow Sweeping seat design acts as
- an integrated armrest
- $ightarrow\,$ Strong and elegant solid metal legs

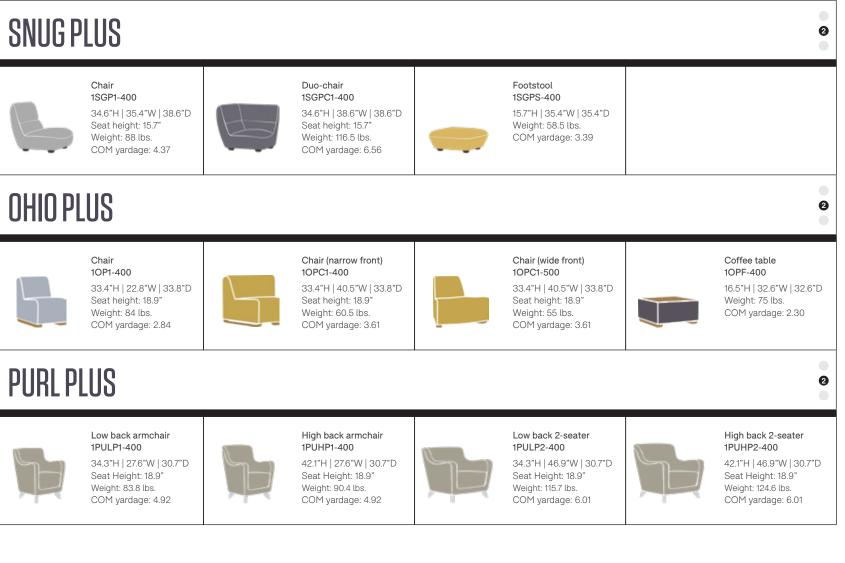
OPTIONS SMILE

- → Available with stainless steel or black powder coated legs
- ightarrow Wide choice of water-resistant upholstery

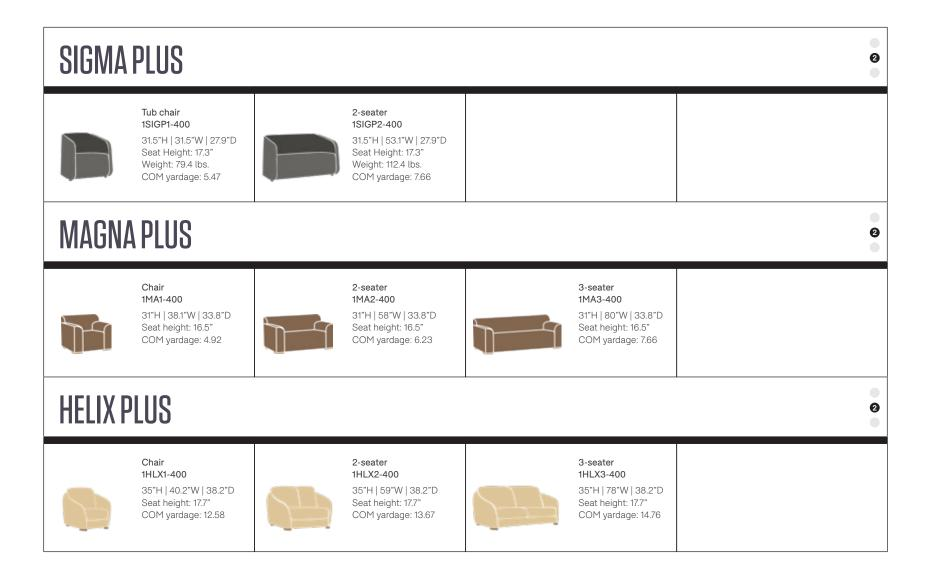


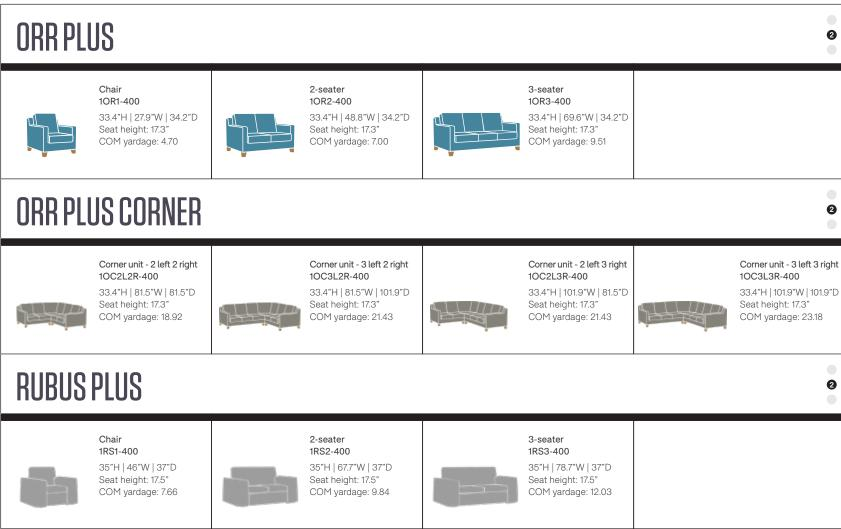


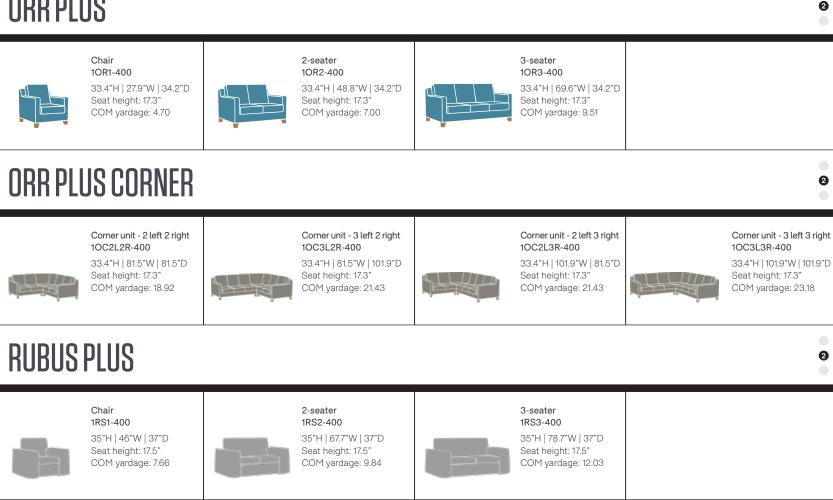


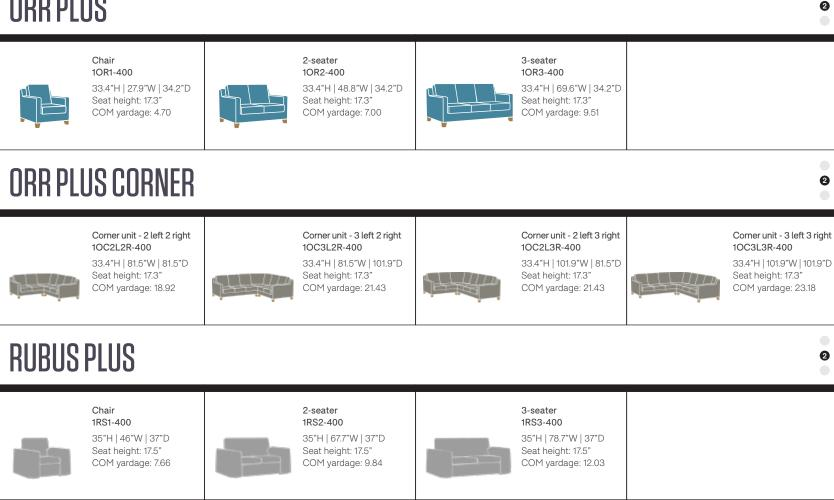


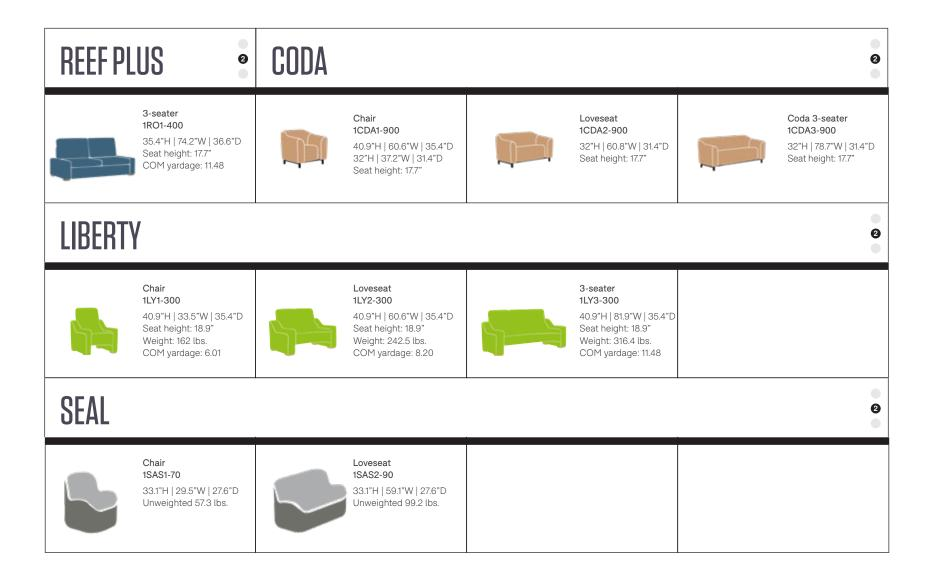
133

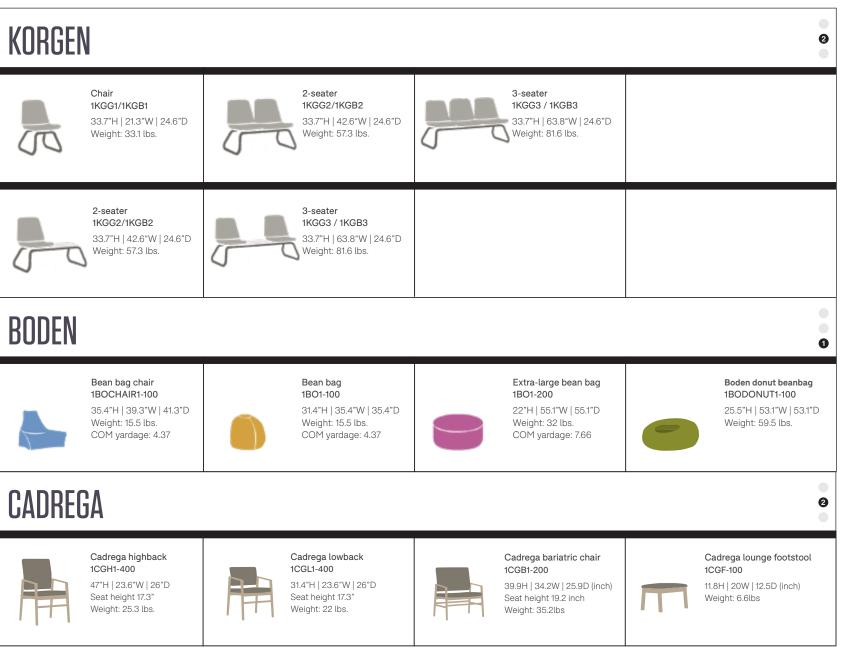


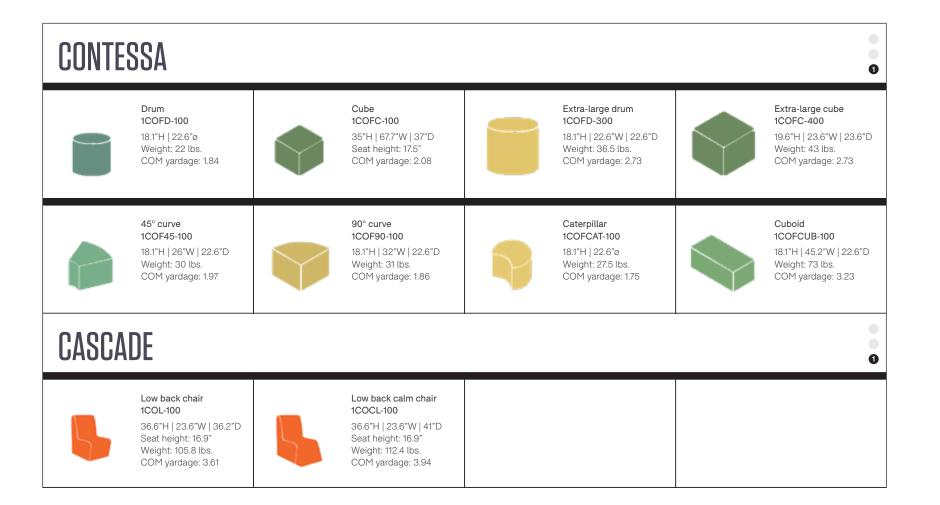


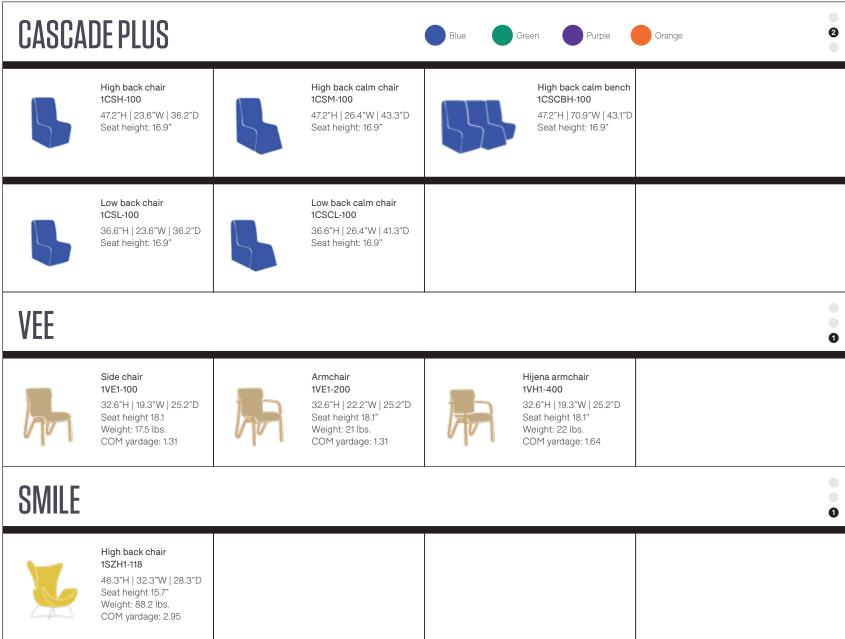












LOUNGE FI IRNITI IRF IDFAL FOR SAFE AND **STYLISH LIVING** SPACES



	NEENA	•	
--	-------	---	--



Neena side table 1NNA1-BIR 27.6"H | 16.8"W | 14.7"W Weight: 13.2 lbs.

EY FEATURES	OPTIONS	
 Strong and durable molded birch plywood construction Lipped edges to prevent items rolling off Thick steel base with black powder coated finish 		



CUMULUS PLUS





Cumulus Plus coffee table 1CSPF-7070 16.5"H | 27.5"W | 27.5"D Weight: 132 lbs.

KEY FEATURES Ġ	OPTIONS	
 → Heat and impact resistant laminate top → Solid steel base plate provides strength and stability → 12"diameter steel pedestal for added strength → Heavily weighted to deter misuse → Suitable for wheelchair users 	 → Table tops available in White, Anthracite or Hickory → Lower risk Cumulus tables available 	Also available Cumulus tables



ROCK

0



Rock round coffee table 1RKF-600R 25.2"H | 47.2"ø Weight: 27.6 lbs.



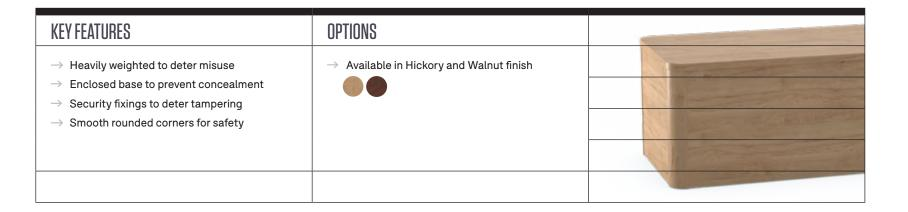
Rock square coffee table 1RKF-600X600 25.2"H | 47.2"W | 47.2"D Weight: 27.6 lbs.

EY FEATURES		
 Smooth chamfered edge protects top surface from damage One-piece, wipe-clean laminate table top - heat and impact resistant 	 → Strong and durable solid birch frame → Cross-braced skis provide additional strength and manoeuvrability 	









ACUMEN COFFEE TABLES

2

Acumen square coffee table 1AUF-435x550x550 17.1"H | 21.7"W | 21.7"W Weight: 79.4 lbs.



Acumen round coffee table 1AUF-435x610 17.1"H | 24"ø . Weight: 66.1 lbs.



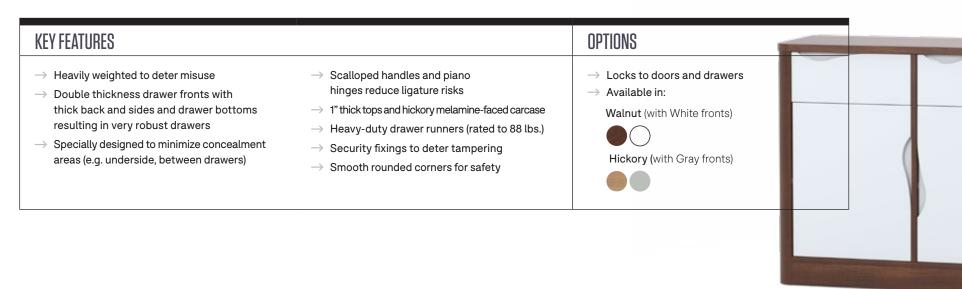
Acumen rectangular coffee table 1AUF-435x550x1000 17.1"H | 21.7"W | 39.4"W Weight: 123.5 lbs.







1AUE-200



ACUMEN LOUNGE

0



Acumen large bookcase 70.9"H | 33.5"W | 11.8"D



Acumen 2 door + 2 drawer dresser 1AUJ22-100 70.9"H | 37.2"W | 17.7"D



Acumen 2 door + 2 drawer sideboard 1AUG22-100 29.1"H | 33"W | 17.7"D Weight: 167.6 lbs.



Acumen 3 door + 3 drawer sideboard 1AUG3-330 29.1"H | 47.1"W | 17.7"D Weight: 216.1 lbs.



TV CABINETS



Harby Plus wall mounted TV cabinet (32") 1HYPN32-500

33.1"H | 36.8"W | 9.3"D Max. TV dimensions 21.5"H | 32.7"W | 6.1"D Visible screen size 18.7"H | 30"W



Harby Plus wall mounted TV cabinet (42")

2

1HYPN42-500 39"H | 48.2"W | 9.3"D Max. TV dimensions 39"H | 46.2"W | 9.3"D Visible screen size 24.4"H | 39.4"W



Harby Plus floor standing TV cabinet (42") 1HYPN42-100 64.2"H | 45.7"W | 19.1"D Max. TV dimensions 27.2"H | 42.1"W | 15.6"D Visible screen size 24.42H | 39.42W



Acumen wall fastened TV cabinet (32") 1AUN32-500 34.5"H | 36.3"W | 9.3"D Max. TV dimensions 21.5"H | 32.7"W | 6.1"D Visible screen size 18.7"H | 30"W

Weight: 81.6 lbs.



Acumen wall fastened TV cabinet (42") 1AUN42-500 40.2"H | 48.5"W | 9.3"D Max. TV dimensions 27.2"H | 42.1"W | 6.1"D Visible screen size 24.4"H | 39.4"W Weight: 110.2 lbs.



Acumen floor standing TV cabinet (42") 1AUN42-100 64.2"H | 48.5"W | 19.1"D Max.TV dimensions 27.2"H | 42.1"W | 15.6"D Visible screen size 24.42H | 39.42W Weight: 284.4 lbs.

KEY FEATURES	OPTIONS	
 Thick clear polycarbonate safety screen Securely lockable compartments Piano hinges to minimize ligature risks Secure ventilation to reduce overheating 	→ Available in Hickory and Walnut finish	



HARBY PLUS SECURE NOTICEBOARD

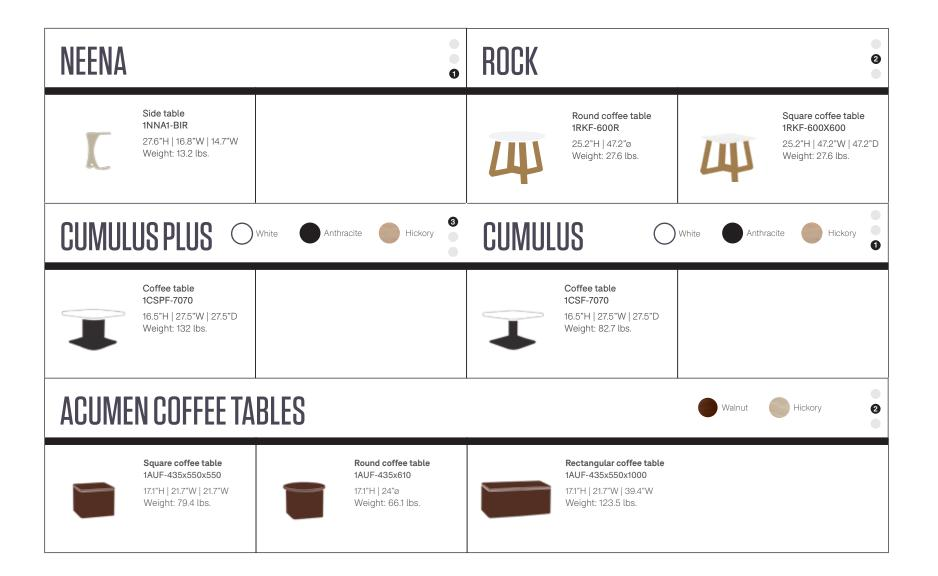
0

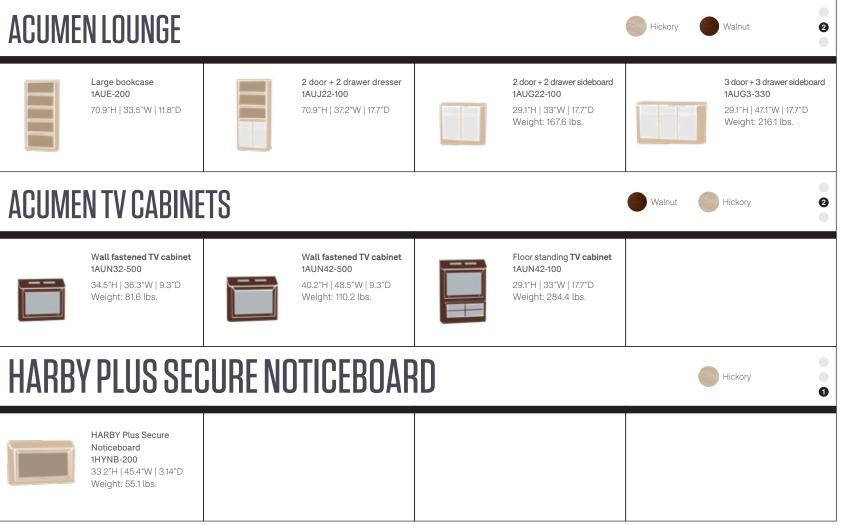


HARBY PLUS Secure Noticeboard 1HYNB-200 33.2"H | 45.4"W | 3.14"D Weight: 55.1 lbs.

KEY FEATURES	OPTIONS	
 O.3 inches clear polycarbonate safety screen Securely lockable compartments Piano hinges and sloping tops to minimize ligature risks 	ightarrow 0.4 inches Sundeala pinboard ightarrow Anti-tamper security screws ightarrow Strength and stability tested for contract use	→ Available in Hickory finish

STATEMENT OF LINE \rightarrow LOUNGE





DINING TABLES AND CHAIRS WELL SUITED FOR CHALLENGING FNVIRONMENTS







FUSION



Fusion low back chair 1FUDCL-400 36.6"H | 18.5"W | 25.5"D Seat height: 19" Weight: 110.2 lbs.



Fusion high back chair 1FUDCH-400 43.3"H | 18.5"W | 25.5"D Seat height: 19" Weight: 110.2 lbs.

2



Fusion low back chair with arms 1FUACL-400 36.6"H | 23.8"W | 25.5"D Seat height: 19" Weight: 143.3 lbs.



Fusion high back chair with arms 1FUACH-400 43.3"H | 23.8"W | 25.5"D Seat height: 19" Weight: 143.3 lbs.

KEY FEATURES OPTIONS Heavily weighted to deter misuse ightarrow Heavily weighted to increase ightarrow Wide choice of water-resistant upholstery stability and deter misuse $ightarrow\,$ Fully upholstered with stitched seams and security fixings (no piping or staples) \rightarrow Solid beech skis for manoeuvrability ightarrow Solid 0.7" thick plywood seat and base panels



_			
ור	JC		
	11.	н	
Л	JU		

0

Touch chair 1TU1-010 32.2"H | 18.1"W | 22"D Seat height: 16.1" Weight: 17.5 lbs.



Touch barstool (Oyster Gray only) 1TUS-006-OG 42.9"H | 18.1"W | 22"D Seat height: 26.8" Weight: 18.5 lbs.

Storage trolley 6TU-TROLLEY (Capacity 30 chair

- ightarrow Multi-purpose stackable seating
- ightarrow Durable polypropylene shell with handle cut-out for lifting
- ightarrow One-piece seat with hygienic
- ightarrow Solid chromed steel rod frame
- ightarrow Waterfall front edge to ensure comfort

OPTIONS

- ightarrow Available with wheeled storage trolley (capacity 30 chairs)
- ightarrow Choose from 5 vibrant shell colors (barstool available in Gray only)











Xeon Plus chair Moonwalk 1ENP1-MG 31.5"H | 22.4"W | 22.8"D Seat height: 16.9" Weight: 11 lbs.



XEON PLUS



Xeon Plus chair Cool Green **1ENP1-CG** 31.5"H | 22.4"W | 22.8"D Seat height: 16.9" Weight: 11 lbs.



Xeon Plus chair White 1ENP1-W 31.5"H | 22.4"W | 22.8"D Seat height: 16.9" Weight: 11 lbs.

Stackable for easy storage

KEY FEATURES


- ightarrow Incredibly strong multi-purpose stacking chair
- ightarrow One-piece seat with hygienic
- wipe-clean surface
- ightarrow UV stabilized water-resistant material is suitable for indoor and outdoor use

OPTIONS

ightarrow Available in Moonwalk Grey, Cool Green and White







BOLD



Bold chair Moonwalk 1BLD-00-MG 31.1"H | 20.5"W | 19.7"D Seat height: 17.7" Weight: 12.8 lbs.



Bold chair Cool Green 1BLD-00-CG 31.1"H | 20.5"W | 19.7"D Seat height: 17.7" Weight: 12.8 lbs.



 Bold chair Alpine White

 1BLD-00-W

 31.1"H | 20.5"W | 19.7"D

 Seat height: 17.7"

 Weight: 12.8 lbs.

Stackable for easy storage

KEY FEATURES OPTIONS \rightarrow Versatile stacking chair (stacks 6 high) perfect \rightarrow Made from 100% recyclable Polypropylene ightarrow Available in Moonwalk Grey, Cool Green and Alpine White for bedrooms, learning spaces and cafés material, with additives which greatly increase impact resistance and compressive strength ightarrow Robust sled design minimizes stress $ightarrow\,$ Strength and stability tested for severe nonon individual legs, reducing the risk of domestic use (BS EN 16139:2013 - Level 2) damage in challenging environments ightarrow Water-resistant, hygienic and easy to clean \rightarrow Water-resistant foam seat pad (grey)



IEKU	•	
IEDU		



Nero chair 1NO1-200 32.3"H | 22.4"W | 18.1"D Seat height: 17.7" Weight: 8.8 lbs.

EY FEATURES	OPTIONS	
 Multi-purpose stacking chair One-piece seat with hygienic wipe-clean surface 	→ Available in Orange, Blue and Black	
 UV-stabilized water-resistant material is suitable for indoor and outdoor use 		
 Polypropylene reinforced with glass fiber construction 		


UNULUS PLUS

Featuring a solid steel base plate and thick steel pedestal, this table range is heavyweight, strong and stable.

> Table tops available in White, Anthracite or Hickory







for safety and stability

-4	-	۰.
п	1	



CUMULUS PLUS DINING





Cumulus Plus square dining table 1CSPT-7070

29.1"H | 27.5"W | 27.5"D Seats: 4 Weight: 145 lbs.

1CSPT-9090 29.1"H | 35.4"W | 35.4"D Seats: 4 Weight: 156 lbs.

1CSPT-1212 29.1"H | 47.2"W | 47.2"D Seats: 4 Weight: 202.5 lbs.



Cumulus Plus rectangular dining table 1CSPT-1590 29.1°H | 59°W | 35.4°D

29.1"H | 59"W | 35.4"I Seats: 6 Weight: 270.5 lbs.

1CSPT-1890 29.1"H | 70.8"W | 35.4"D Seats: 8 Weight: 279.5 lbs.



KEY FEATURES OPTIONS → Heat and impact resistant laminate top → Solid steel base plate provides strength and stability → 12" Diameter steel pedestal for added strength → Lower risk Cumulus tables available → Lower height (25.2") tables available for wheelchair users → Suitable for wheelchair users



MONZA

0



Monza side chair with wooden seat 1MZA1-300 34.2"H | 18.5"W | 21.6"D Seat height: 17.9" Weight: 16.5 lbs.



Monza side chair with upholstered seat 1MZA1-100 34.2"H | 18.5"W | 21.6"D Seat height: 18.8" Weight: 16.5 lbs.

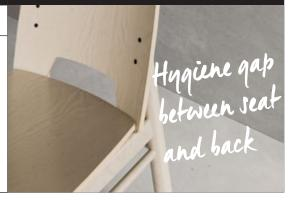
KEY FEATURES

- $ightarrow\,$ Strong and stylish round solid birch legs
- $ightarrow\,$ Plywood seat and back shells,
- subtly curved for comfort
- ightarrow Hygiene gap between seat and back to prevent dust and dirt gathering
- ightarrow Strength and stability tested to
- BS EN 16139:2013 level 2

OPTIONS

ightarrow Wide choice of water-resistant upholstery





ROCK

Combining strength and beauty, Rock is an elegant but robust range of tables and chairs designed for challenging environments.

> Single-piece laminate surface is easy to keep clean

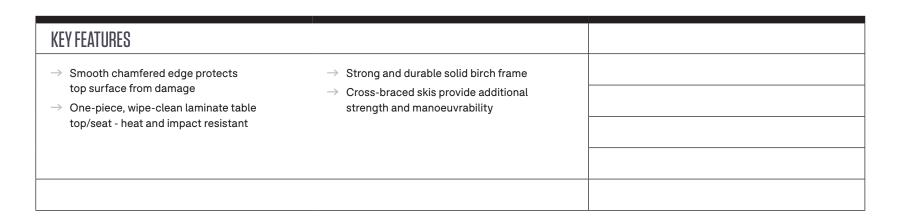












ROCK DINING



Rock chair 1RK1-BIR-WHITE 31.9"H | 20.5"W | 20.5"D Seat height: 18.1" Weight: 16.5 lbs.



Rock chair 1RKB1-100 32.1"H | 30"W | 23.7"D Seat height: 18.1" Weight: 21 lbs.



2

Rock chair with arms 1RK1-300-BIRWHT 31.9"H | 22"W | 20.5"D Seat height: 18.1" Weight: 16.5 lbs.



Rock round dining table 1RKT-900R 29.1"H | 35.4"ø Seats: 4 Weight: 54 lbs.

1RKT-1200R 29.1"H | 47.2"ø Seats: 4 Weight: 78.3 lbs.



Rock square dining table 1RKT-9090 29.1"H | 35.4"W | 35.4"D Seats: 4 Weight: 66.1 lbs.

1RKT-1212 29.1"H | 47.2"W | 47.2"D Seats: 4



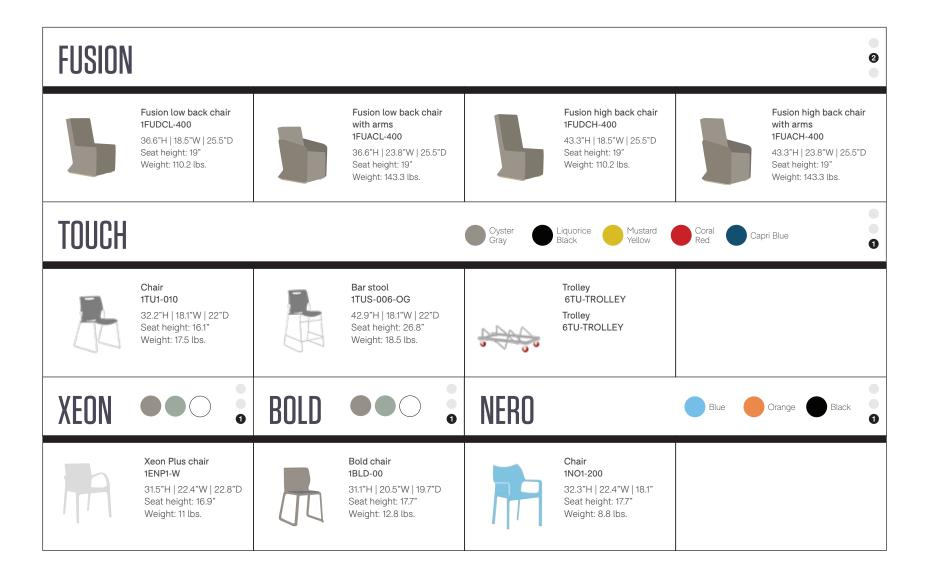
Rock rectangular dining table 1RKT-1290

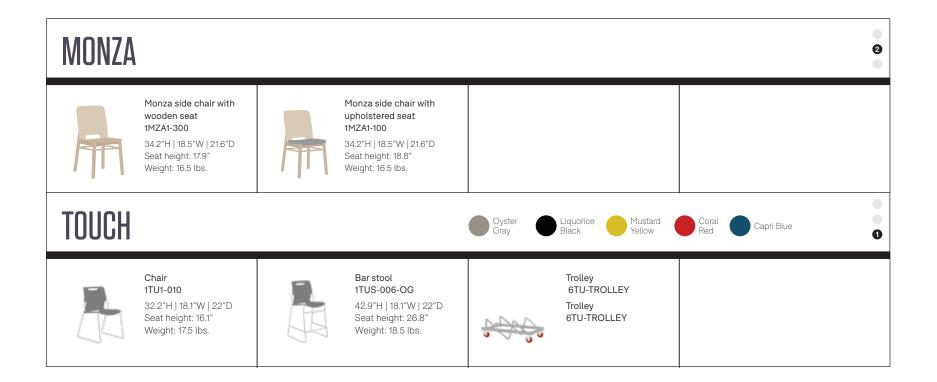
29.1"H | 47.2"W | 35.4"D Seats: 4

1RKT-1590 29.1"H | 59.1"W | 35.4"D Seats: 6

1RKT-1890 29.1"H | 70.9"W | 35.4"D Seats: 6

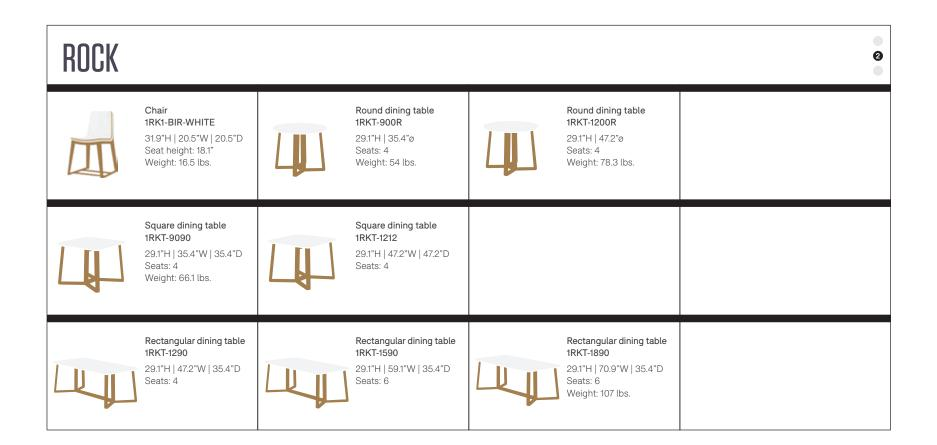
STATEMENT OF LINE \rightarrow DINING





STATEMENT OF LINE \rightarrow DINING





BEDROOM FIRNITIRF FOR PRIVATE SPACES WHERE SAFFTY PARAMOINT IS I

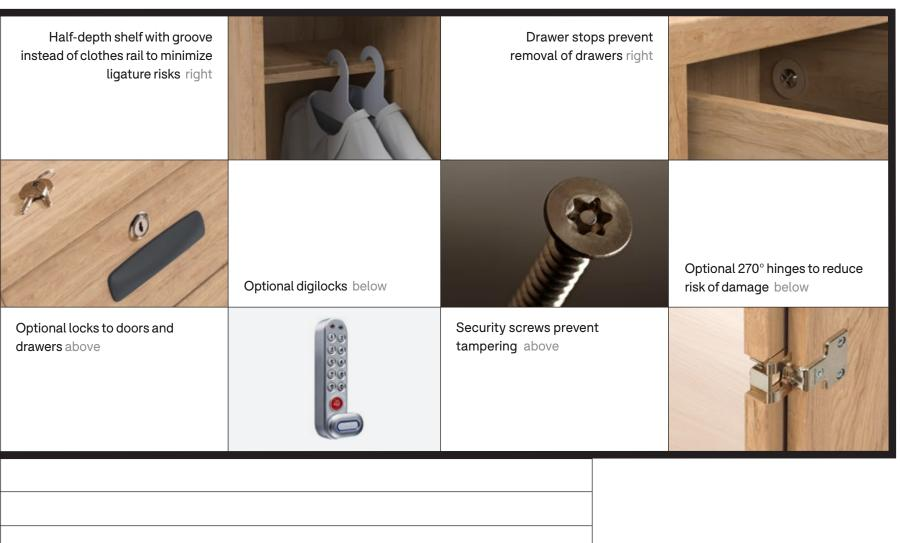




Handles shaped to reduce ligature risks

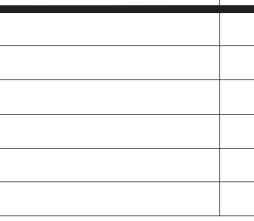


Optional sloping top prevents climbing and allow thorough inspection



Built-to-last bedroom furniture with reduced ligature features







HARBY PLUS

0



Harby Plus 1 door, 1 drawer nightstand 1HYPB-110 23.2"H | 15.7"W | 17.7"D



Harby Plus 1 drawer nightstand 1HYPB-100 23.2"H | 15.7"W | 17.7"D



Harby Plus 3 drawer nightstand 1HYPB-300 23.2"H | 15.7"W | 17.7"D



Harby Plus 3 drawer wide chest 1HYPC-300 23.2"H | 29.9"W | 17.7"D



Harby Plus 4 drawer wide chest 1HYPC-400 29.1"H | 29.9"W | 17.7"D



Harby Plus 4 drawer desk 1HYPD-400 29.1"H | 41.3"W | 23.6"D

KEY FEATURES		OPTIONS
 → 1.10" thick tops and 0.7" hickory melamine-faced carcass → Double thickness drawer fronts with 0.7" back and sides and 0.3" drawer bottoms result in very robust drawers 	 → Handles styled to reduce ligature risks → Piano hinges to reduce ligature risks → Drawer stops prevent removal of drawers → Security fixings as standard 	 → Locks to doors and drawers → 270° hinges to reduce risk of damage

HARBY PLUS



Harby Plus 1 door wardrobe 1HYPW-100 70.9"H | 23.6"W | 23.6"D



Harby Plus 2 door wardrobe 1HYPW-200 70.9"H | 34.4"W | 23.6"D



Harby Plus combination wardrobe 1HYPWC-200 70.9"H | 34.4"W | 23.6"D



2



Harby Plus 1-door, fully shelved wardrobe 1HYPWH-200 70.9"H | 23.6"W | 23.6"D

Sloping top single wardrobe 1HYPWT-100 17"H | 23.6"W | 23.6"D

KEY FEATURES		OPTIONS
 → 1.10" thick tops and 0.7" hickory melamine-faced carcass → Double thickness drawer fronts with 0.7" back and sides and 0.3" drawer bottoms result in very robust drawers → Half-depth reduced-ligature shelf 	 → Fixed shelves to prevent misuse → Handles styled to reduce ligature risks → Piano hinges to reduce ligature risks → Drawer stops prevent removal of drawers → Security fixings as standard 	 → Locks to doors and drawers → 270° hinges to reduce risk of damage → Sloping top to prevent climbing and allow thorough inspection





HARBY PLUS



Harby Plus ½ hanging, 1/2 shelved wardrobe 1HYPWH-200 70.9"H | 34.4"W | 23.6"D



Harby Plus twin hanging wardrobe 1HYPW22-200 70.9"H | 34.4"W | 23.6"D



2

Harby Plus 2-door, fully shelved wardrobe 1HYPWS-200 70.9"H | 34.4"W | 23.6"D

Sloping top double wardrobe 1HYPWT-200 17"H | 23.6"W | 23.6"D



Harby Plus polycarbonate wall mirror 1HYPK-100 19.7"H | 23.6"W

KEY FEATURES		OPTIONS
 → 1.10" thick tops and 0.7" hickory melamine-faced carcass → Half-depth reduced-ligature shelf → Fixed shelves to prevent misuse → Handles styled to reduce ligature risks 	 → Piano hinges to reduce ligature risks → Security fixings as standard 	 → Locks to doors and drawers → 270° hinges to reduce risk of damage → Sloping top to prevent climbing and allow thorough inspection



HARBY PLUS OPEN



Harby Plus Open twin hanging wardrobe 1HYPWO22-200 70.9"H | 46.4"W | 23.6"D



Harby Plus Open 1/2 hanging, 1/2 shelved wardrobe 1HYPOWH-200 70.9"H | 46.4"W | 23.6"D





Harby Plus Open single, fully shelved wardrobe 1HYPOWS-100 70.9"H | 23.6"W | 23.6"D



Harby Plus Open chest with 4 compartments 1HYPCO-400 29.1"H | 29.9"W | 17.7"D



Harby Plus Open desk 1HYPDO-400 28.9"H | 42.7"W | 28.9"D



Harby Plus Open nightstand with 3 compartments 1HYPBO-300 23.2"H | 15.7"W | 17.7"D

KEY FEATURES

- ightarrow 1.10" thick tops and 0.7" hickory melamine-faced carcass
- → Designed without doors for safety and durability
- → Half-depth shelf with groove instead of clothes rail to minimize ligature risks
- \rightarrow Fixed shelves with reinforcement panels to prevent misuse
- ightarrow Security fixings as standard

OPTIONS


 $\rightarrow~$ Sloping top to prevent climbing and allow thorough inspection

Designed without doors and drawers to further reduce ligature risks

Acumen has been specially designed for challenging environments with reducedligature features and minimized concealment opportunities.

AUNTR

Drawer fronts are inset into the cabinet for added	Strong cam with <u>c</u>
durability left	-
	8





ACUMEN WHITE

0



Acumen nightstand cabinet 1AUB-101-WW 23.4"H | 17.7"W | 19"D Weight: 80.5 lbs.



Acumen wide chest 1AUC-400-WW 32.9"H | 31.9"W | 19"D Weight: 180.5 lbs.



Acumen desk 1AUD-400-WW 28.9"H | 42.7"W | 19"D Weight: 174 lbs.



Acumen 2-door wardrobe 1AUW2-001-WW 70.8"H | 36.4"W | 25"D Weight: 242.5 lbs.



Acumen combination wardrobe 1AUWC-001-WW 70.8"H | 36.4"W | 25"D Weight: 306.5 lbs.



Acumen wall mirror 1AUK-001-W 19.7"H | 23.6"W Weight: 13 lbs.

KEY FEATURES

- ightarrow Heavily weighted to deter misuse
- ightarrow Double thickness drawer fronts with
- thick back and sides and drawer bottoms resulting in very robust drawers
- $\rightarrow\,$ Specially designed to minimize concealment areas
- (e.g. underside, between drawers)

- ightarrow Scalloped handles, piano hinges and curved door tops reduce ligature risks
- ightarrow 1" thick tops and walnut melamine-faced carcase
- ightarrow Half-depth shelf with a groove instead of clothes rail to minimize ligature risks
- ightarrow Heavy-duty drawer runners (rated to 88 lbs.)
- Security fixings to prevent tampering
- Smooth, rounded corners for safety

OPTIONS

- ightarrow Locks to doors and drawers for security
- → Wardrobes available with sloping top box to prevent climbing
- ightarrow Also available in Hickory finish with Gray doors











ACUMEN GRAY

2

KEY FEATURES

- ightarrow Heavily weighted to deter misuse
- \rightarrow Double thickness drawer fronts with
- thick back and sides and drawer bottoms resulting in very robust drawers
- ightarrow Specially designed to minimize concealment areas
- (e.g. underside, between drawers)

- ightarrow Scalloped handles, piano hinges and curved door tops reduce ligature risks
- \rightarrow 1" thick tops and hickory melamine-faced carcase
- ightarrow Half-depth shelf with a groove instead of clothes rail to minimize ligature risks
- ightarrow Heavy-duty drawer runners (rated to 88 lbs.)
- ightarrow Security fixings to prevent tampering
- ightarrow Smooth, rounded corners for safety

OPTIONS

- \rightarrow Locks to doors and drawers for security
- ightarrow Wardrobes available with sloping top box to prevent climbing
- ightarrow Also available in Walnut finish with White doors









1AUOB-200

KE
\rightarrow

ACUMEN OPEN

0

Acumen Open nightstand cabinet 23.4"H | 17.7"W | 19"D Weight: 79.5 lbs.



Acumen Open wide chest 1AUOC-400 32.9"H | 31.9"W | 19"D Weight: 177.5 lbs.



Acumen Open desk 1AUOD-400 28.9"H | 42.7"W | 19"D Weight: 172 lbs.



Acumen Open wardrobe 1AUOWH-001 70.8"H | 36.4"W | 25"D Weight: 299 lbs.

Designed without doors Designed without doors and drawers to further and drawers to further reduce ligature risks OPTIONS EY FEATURES Created without doors or draws to \rightarrow Wardrobes available with sloping further reduce ligature risk top box to prevent climbing \rightarrow Available in Hickory and Walnut finish Heavily weighted to deter misuse Specially designed to minimize concealment areas (e.g. underside) 1" thick tops and melamine-faced carcase Half-depth shelf with a groove instead of clothes rail to minimize ligature risks Stepped shelves to deter climbing Fastened shelves with reinforcement panels to prevent misuse \rightarrow Security fixings to prevent tampering



ACUMEN BED

2



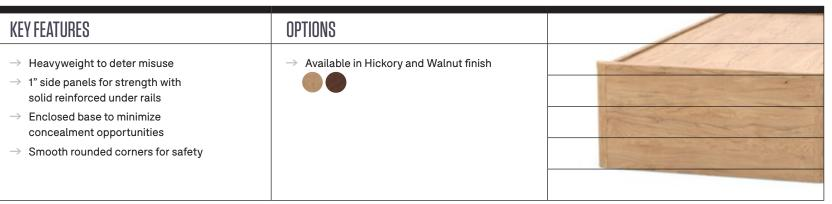
Acumen twin bed 1AUA-101 17.5"H | 78.8"L | 39.3"W Weight: 209 lbs.



Acumen wall mounted headboard 1AUH-002 34.6"H | 44"W | 2.4"D



Acumen headboard 1AUH-001 23.5"H | 39.3"W | 0.7"D



This range has been designed to provide an ideal safety solution for beds in challenging

environments.

Strengt
Internal suppor
ribs provide extr
strength and durabilit

Water resistance Sovie's one-piece mattress platform ha no joints or crevices through which liquid can permeate, preserving hygiene and infection contro levels

	Kyde
as	The S aircra
I	withs It is a
l	
	*whit
	hickc

Fixed or removable restraints available with fully customizable number of fixings and locations below





Infill panels can be used to minimize concealment opportunities when positioned against a wall above

ex material

Sovie bed is coated in Kydex* - a tough plastic found in raft interiors. It has an extremely durable finish which stands impact and is resistant to tough chemical cleaners. also flame-retardant and anti-bacterial.

ite finish uses Kydex, ory uses Epotesch thermoformed plastic













SOVIE BEDS

0

Sovie twin box bed 1SVEA-100 18.5"H | 83"L | 38.5"W Weight: 265 lbs.



Sovie bariatric twin bed 1SVFAB4-100 19"H | 83"L | 47"W

Sovie Flare twin bed 1SVFA-100 19"H | 83"L | 39"W Weight: 240 lbs.

KEY FEATURES

- ightarrow Water-resistant one-piece mattress tray
- ightarrow Internal support ribs provide extra strength and durability
- \rightarrow Outer skin provides an extremely durable finish which is water-resistant, stain resistant, anti-bacterial and flame-retardant
- ightarrow Suitable for use with our foam mattresses

OPTIONS

- \rightarrow Floor fastened versions please advise when placing an order
- ightarrow Infill panels minimize concealment risks when positioned against a wall
- \rightarrow Fixed or removable restraints available with fully customizable number of fixings and locations
- ightarrow Available in Hickory or White finish







BED RESTRAINTS

RYNO/SOVIE REMOVABLE BRACKETS

- ightarrow Zinc-passivated steel
- ightarrow Secure rivet fixings
- $\rightarrow\,$ Bracket can be unlocked with key (provided) and removed when not in use
- ightarrow Compatible with straps up to 2.75" wide
- ightarrow Compatible with Ryno bed without storage and all Sovie beds

RYNO LOOP BRACKETS

- ightarrow Stainless steel
- \rightarrow Secure rivet fixings
- ightarrow Compatible with Ryno bed with storage
- $\rightarrow\,$ Compatible with straps up to 2.75" wide

SOVIE FIXED BRACKETS

- ightarrow Powder coated steel
- ightarrow Secure bolt fixings
- ightarrow Compatible with all Sovie beds
- ightarrow Compatible with straps up to 2.75" wide

RYNO®



Loop restraint bracket (Location: Side) Code: 1RSB1-200

Loop restraint bracket (Location: Foot) Code: 1RSB1-201

Compatible with: Ryno bed with storage



SOVIE

Fixed restraint bracket (Location: Side and/or foot) Code: 1RSB1-300



Compatible with: Sovie Flare & box bed



Compatible with: Sovie Flare & box bed

(Location: Mattress platform)

Fixed restraint bracket

Code: 1RSB1-301



Universal fixed restraint bracket (Location: Side and/or foot) Code: 1RSB1-100

Compatible with: Ryno bed without storage & Sovie beds



Removable restraint bracket (Location: Side and/or foot) Code: 1RSB1-101

Compatible with: Ryno bed without storage



0000

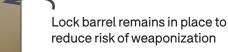
Removable restraint bracket

(Location: Side and/or foot) Code: 1RSB1-101



Compatible with: Sovie Flare & box bed

Strap bar easily removed when not required to minimize ligature risks







The design of our Scorpio collapsible mattress prevents obscuring of vision panels as it 'collapses' when stood on end.



Fire-retardant for added safety and peace of mind

An optional security under layer makes damage more noticeable during staff inspection



Unlike separate pillows, the optional integral pillow cannot be used to as a weapon or to block plumbing

SCORPIO COLLAPSIBLE

2



Scorpio Collapsible antivandal foam mattress 1SOM26-63-3-TRIFOLD-C5 3"H|75"L|30"W Weight: 10 lbs.

KEY FEATURES		OPTIONS
 → Tri-folding design to stop it from being stood on its end as an obstruction to viewing panels → Tear-resistant, fire-retardant, anti-vandal polyurethane cover → Water-resistant heat welded seams to prevent liquid penetration – ideal for incontinence 	 → CMHR foam interior → Easy-wipe for hygiene → Ideal for seclusion/segregation 	→ Available with integral pillow







SCORPIO



Scorpio Mattress Base 1SOM3-63-21 21"H | 75"L | 36"W Weight: 77 lbs.

EY FEATURES		OPTIONS
Tear-resistant, fire-retardant, anti-vandal polyurethane cover Water-resistant heat welded seams to prevent liquid penetration – ideal for incontinence	 → CMHR foam interior → Easy-wipe for hygiene → Ideal for seclusion/segregation 	ightarrow Available with integral pillow

TAURUS

0





Taurus anti-vandal	
foam mattress	
1TRM6-75-36	
6"H 75"L 36"W	
Weight: 20 lbs.	

1TRM6-80-36
6"H 80"L 36"W
Weight: 21 lbs.

1TRM6-78-36 6"H | 78"L | 36"W Weight: 20.5 lbs. 1TRM6-80-44

6"H | 80"L | 44"W Weight: 24 lbs.

KEY FEATURES	OPTIONS	
 → Heavy-duty anti-vandal cover for extra challenging environments → Water-resistant heat welded seams to prevent liquid penetration – ideal for incontinence → Easy-wipe for hygiene → All foam inner → Ideal for seclusion/segregation → Fire-retardant 	→ All sizes available with integrated pillow (pictured right)	



ALPINE

0



Alpine foam mattress

1APM6-75-36 6"H|75"L|36"W Weight: 20 lbs.

1APM6-78-36 6"H|78"L|36"W Weight: 20.5 lbs.

1APM6-80-36 6"H|80"L|36"W Weight: 21 lbs.

1APM6-80-44 6"H | 80"L | 44"W

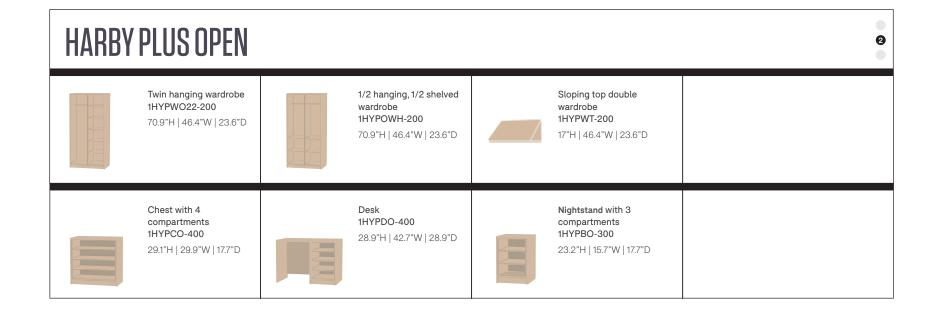
Weight: 24 lbs.

Pressure relieving version also available

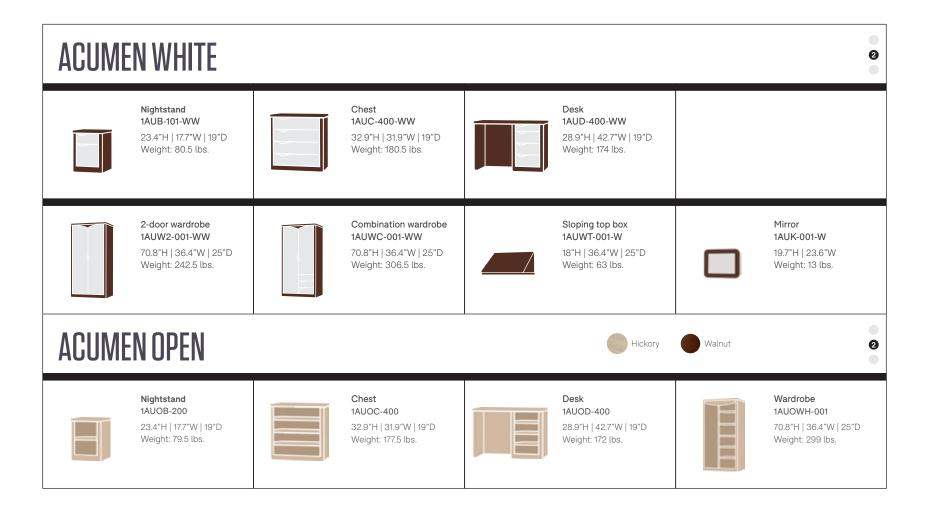
KEY FEATURES	OPTIONS	
 → Water-resistant heat welded seams to prevent liquid penetration – ideal for incontinence → Easy-wipe for hygiene → All foam inner → Ideal for seclusion/segregation → Fire-retardant 	 → Also available as pressure relieving option with 5 zones specifically cut to account for key pressure points → All sizes available with integrated pillow (pictured right) 	

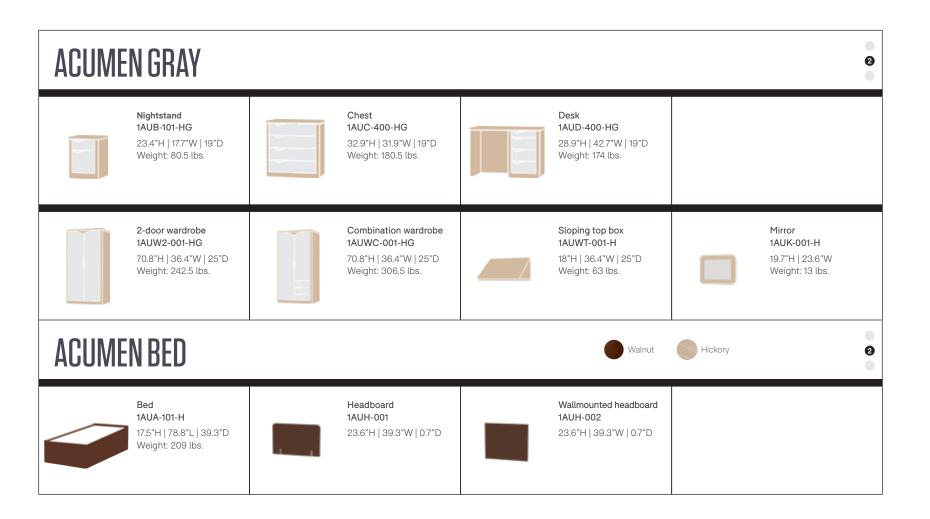
STATEMENT OF LINE \rightarrow BEDROOM

HARBY PLUS					
	1 drawer nightstand cabinet 1HYPB-100 23.2"H 15.7"W 17.7"D	1 door, 1 drawer nightstand cabinet 1HYPB-110 23.2"H 15.7"W 17.7"D	3 drawer nightstand cabinet 1HYPB-300 23.2"H 15.7"W 17.7"D	4 drawer desk 1HYPD-400 29.1"H 41.3"W 23.6"D	
	3 drawer wide chest 1HYPC-300 23.2"H 29.9"W 17.7"D	4 drawer wide chest 1HYPC-400 29.1"H 29.9"W 17.7"D	1 door wardrobe 1HYPW-100 70.9"H 23.6"W 23.6"D	Sloping top double wardrobe 1HYPWT-200 17"H 23.6"W 23.6"D	
11	2 door wardrobe 1HYPW-200 70.9"H 34.4"W 23.6"D	Combination wardrobe 1HYPWC-200 70.9"H 34.4"W 23.6"D	Twin hanging wardrobe 1HYPW22-200 70.9"H 34.4"W 23.6"D	1⁄2 hanging, 1⁄2 shelved wardrobe 1HYPWH-200 70.9"H 34.4"W 23.6"D	
	Sloping top double wardrobe 1HYPWT-200 17"H 23.6"W 23.6"D	Wall mirror 1HYPK-100 19.7"H 23.6"W			

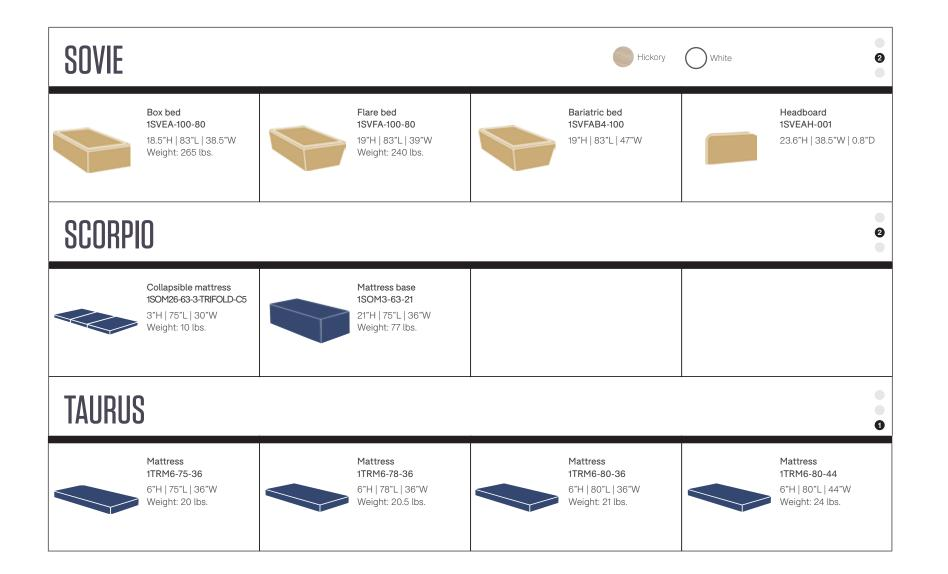


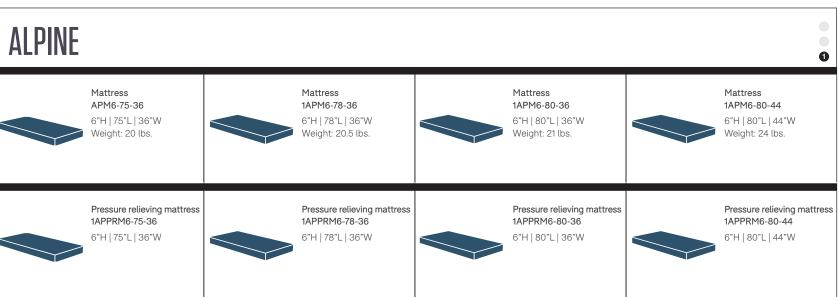
STATEMENT OF LINE \rightarrow BEDROOM





STATEMENT OF LINE \rightarrow BEDROOM





ACOUSTICS WALL PANELS. **REDUCTION OF NOISE POLLUTION AND** OF EXCESSIVE NOISE



HUSH®



Raw 1HUS1-BOX8-RAW 10.6"H | 10.6"W



Light Grey 1HUS1-BOX8-LGREY 10.6"H | 10.6"W



Copper HHUSI-BOX8-COPPER 10.6"H | 10.6"W Designed to minimize ligature risks and prevent climbing

Gold 1HUS1-BOX8-GOLD 10.6"H | 10.6"W



Moss **1HUS1-BOX8-MOSS** 10.6"H | 10.6"W



Deep Sea 1HUS1-BOX8-DEEPSEA 10.6"H | 10.6"W



Blush 1HUS1-BOX8-BLUSH 10.6"H | 10.6"W

EY FEATURES	OPTIONS	
ightarrow Helps to reduce excessive noise through $ ightarrow$ diffusion and absorption of sound waves	Fire retardant to BS 5852:2006 Clause 12 (Source 0 and 1)	→ Choose from 7 versatile color → Customizable design allows for
ightarrow Designed to minimize ligature $ ightarrow$ risks and prevent climbing	Reduces reverberation time from 5.57s to 3.07s at 500Hz	endless configurations
 Adhesive installation method (fixing components) help to maximize safety 		

NEXT STEPS NOW IT'S TIME TO MAKE ANY FABRIC **CHOICES AND PLACE VNIR NRNFR**

HOW TO **PLACE YOUR ORDER**



Step		Step		Step	
01	Pick your furniture	02	Pick your fabric or finish	03	Get in touch for a quote
			ebsite to see our latest f free swatch	abrics and	

Need assistance? We're on hand to help





inquiries@pineapplecontracts.com




us.pineapplecontracts.com

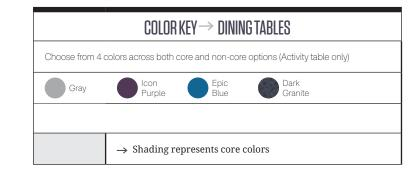
800.496.9324

KAL **ORDER GUIDE**

Due to the number of options available with our versatile Ryno range, there are many different product codes. This section lists each product in the range with its corresponding product code to note when ordering as well as informing of color options.

Of course, you don't need to know the precise code when ordering, you can simply ask for a weighted blue dining chair, but some of our customers prefer to use codes when specifying particular projects.











	TUB CHAIR	
ILOR	UNWEIGHTED	WEIGHTED
	1RYU-00-G	1RYU-02-G
	1RYU-00-IP	1RYU-02-IP
	1RYU-00-CG	1RYU-02-CG
	1RYU-00-EB	1RYU-02-EB
	1RYU-00-MG	1RYU-02-MG
	1RYU-00-VY	1RYU-02-VY
	1RYU-00-WT	1RYU-02-WT
	1RYU-00-LG	1RYU-02-LG
	1RYU-00-TG	1RYU-02-TG
	1RYU-00-VP	1RYU-02-VP
	1RYU-00-DB	1RYU-02-DB
	1RYU-00-DP	1RYU-02-DP

DINING CHAIR					
LOR	UNWEIGHTED	WEIGHTED			
	1RYD-00-G	1RYD-02-G			
	1RYD-00-IP	1RYD-02-IP			
	1RYD-00-CG	1RYD-02-CG			
	1RYD-00-EB	1RYD-02-EB			
	1RYD-00-MG	1RYD-02-MG			
	1RYD-00-VY	1RYD-02-VY			
	1RYD-00-WT	1RYD-02-WT			
	1RYD-00-LG	1RYD-02-LG			
	1RYD-00-TG	1RYD-02-TG			
	1RYD-00-VP	1RYD-02-VP			
	1RYD-00-DB	1RYD-02-DB			
	1RYD-00-DP	1RYD-02-DP			

CLUB CHAIR					
COLOR	COLOR UNWEIGHTED				
	1RYC-00-G	1RYC-02-G			
	1RYC-00-IP	1RYC-02-IP			
	1RYC-00-CG	1RYC-02-CG			
	1RYC-00-EB	1RYC-02-EB			
	1RYC-00-MG	1RYC-02-MG			
	1RYC-00-VY	1RYC-02-VY			
	1RYC-00-WT	1RYC-02-WT			
	1RYC-00-LG	1RYC-02-LG			
	1RYC-00-TG	1RYC-02-TG			
	1RYC-00-VP	1RYC-02-VP			
	1RYC-00-DB	1RYC-02-DB			
	1RYC-00-DP	1RYC-02-DP			

3

STOOL					
COLOR	UNWEIGHTED	WEIGHTED			
	1RYS-00-G	1RYS-02-G			
	1RYS-00-IP	1RYS-02-IP			
	1RYS-00-CG	1RYS-02-CG			
	1RYS-00-EB	1RYS-02-EB			
	1RYS-00-MG	1RYS-02-MG			
	1RYS-00-VY	1RYS-02-VY			
	1RYS-00-B-WT	1RYS-02-WT			
	1RYS-00-LG	1RYS-02-LG			
	1RYS-00-TG	1RYS-02-TG			
	1RYS-00-VP	1RYS-02-VP			
	1RYS-00-DB	1RYS-02-DB			
	1RYS-00-DP	1RYS-02-DP			

LOUNGE CHAIR					
COLOR	COLOR UNWEIGHTED				
	1RYL-00-G	1RYL-02-G			
	1RYL-00-IP	1RYL-02-IP			
	1RYL-00-CG	1RYL-02-CG			
	1RYL-00-EB	1RYL-02-EB			
	1RYL-00-MG	1RYL-02-MG			
	1RYL-00-VY	1RYL-02-VY			
	1RYL-00-WT	1RYL-02-WT			
	1RYL-00-LG	1RYL-02-LG			
	1RYL-00-TG	1RYL-02-TG			
	1RYL-00-VP	1RYL-02-VP			
	1RYL-00-DB	1RYL-02-DB			
	1RYL-00-DP	1RYL-02-DP			

BENCH					
COLOR	UNWEIGHTED	WEIGHTED			
	1RYN-00-G	1RYN-02-G			
	1RYN-00-IP	1RYN-02-IP			
	1RYN-00-CG	1RYN-02-CG			
	1RYN-00-EB	1RYN-02-EB			
	1RYN-00-MG	1RYN-02-MG			
	1RYN-00-VY	1RYN-02-VY			
	1RYN-00-WT	1RYN-02-WT			
	1RYN-00-LG	1RYN-02-LG			
	1RYN-00-TG	1RYN-02-TG			
	1RYN-00-VP	1RYN-02-VP			
	1RYN-00-DB	1RYN-00-DB			
	1RYN-00-DP	1RYN-00-DP			

RYNC	R						
CH	IILDREN'S DINING	CHAIR		COFFEE TABLE			
COLOR	UNWEIGHTED	WEIGHTED		COLOR	UNWEIGHTED	WEIGHTED	COLOR
	1RYCD-00-G	1RYCD-01-G			1RYF-00-G	1RYF-02-G	
	1RYCD-00-IP	1RYCD-01-IP			1RYF-00-IP	1RYF-02-IP	
	1RYCD-00-CG	1RYCD-01-CG			1RYF-00-CG	1RYF-02-CG	
	1RYCD-00-EB	1RYCD-01-EB			1RYF-00-EB	1RYF-02-EB	
	1RYCD-00-MG	1RYCD-01-MG			1RYF-00-MG	1RYF-02-MG	
	1RYCD-00-VY	1RYCD-01-VY			1RYF-00-VY	1RYF-02-VY	
	1RYCD-00-WT	1RYCD-01-WT			1RYF-00-WT	1RYF-02-WT	
	1RYCD-00-LG	1RYCD-01-LG			1RYF-00-LG	1RYF-02-LG	
	1RYCD-00-TG	1RYCD-01-TG			1RYF-00-TG	1RYF-02-TG	
	1RYCD-00-VP	1RYCD-01-VP			1RYF-00-VP	1RYF-02-VP	
	1RYCD-00-DB	1RYCD-00-DB			1RYF-00-DB	1RYF-00-DB	
	1RYCD-00-DP	1RYCD-00-DP			1RYF-00-DP	1RYF-00-DP	

COFFEE TABLE					
COLOR	UNWEIGHTED	WEIGHTED			
	1RYF-00-G	1RYF-02-G			
	1RYF-00-IP	1RYF-02-IP			
	1RYF-00-CG	1RYF-02-CG			
	1RYF-00-EB	1RYF-02-EB			
	1RYF-00-MG	1RYF-02-MG			
	1RYF-00-VY	1RYF-02-VY			
	1RYF-00-WT	1RYF-02-WT			
	1RYF-00-LG	1RYF-02-LG			
	1RYF-00-TG	1RYF-02-TG			
	1RYF-00-VP	1RYF-02-VP			
	1RYF-00-DB	1RYF-00-DB			
	1RYF-00-DP	1RYF-00-DP			

PEDESTAL TABLE						
COLOR	UNWEIGHTED	WEIGHTED				
	1RYPT-120-MG	1RYF-02-G				
	1RYPT-120-IP	1RYF-02-IP				
	1RYPT-120-CG	1RYF-02-CG				
	1RYPT-120-EB	1RYF-02-EB				
	1RYPT-120-G	1RYF-02-MG				
	1RYPT-120-VY	1RYF-02-VY				
	1RYPT-120-WT	1RYF-02-WT				
	1RYPT-120-LG	1RYF-02-LG				
	1RYPT-120-TG	1RYF-02-TG				
	1RYPT-120-VP	1RYF-02-VPB				
	1RYPT-120-DB	1RYPT-120-DB				
	1RYPT-120-DP	1RYPT-120-DP				


ACTIVITY TABLE							
UNWEIGHTED	WEIGHTED						
1RYDT-00-GT	1RYDT-02-GT						
1RYDT-00-PT	1RYDT-02-PT						
1RYDT-00-BT	1RYDT-02-BT						
1RYDT-00-DGT	1RYDT-02-DGT						
1RYAT-00-BG	1RYAT-03-BG						
	UNWEIGHTED 1RYDT-00-GT 1RYDT-00-PT 1RYDT-00-BT 1RYDT-00-DGT						

DINING TABLE						
COLOR	UNWEIGHTED	WEIGHTED				
	1RYAT-00-GT	1RYAT-02-GT				



If you want any item floor fastenable, simply add -FF after the numerical section of the code





YNO[®] BEDROOM	
--------------------------------	--

BED			CUBE BED		BEDSIDE		CH	EST	D	ESK
IR	STANDARD	WITHSTORAGE	COLOR	CODE	COLOR	CODE	COLOR	CODE	COLOR	CODE
	1RYB-G 1RYB-IP 1RYB-CG 1RYB-EB	1RYBS-G 1RYBS-IP 1RYBS-CG 1RYBS-EB		1RYCB-G 1RYCB-IP 1RYCB-CG 1RYCB-EB		1RYOB-G 1RYOB-IP 1RYOB-CG 1RYOB-EB		1RYOC-G 1RYOC-IP 1RYOC-CG 1RYOC-EB		1RYOD-G 1RYOD-IP 1RYOD-CG 1RYOD-EB
	1RYB-MG 1RYB-VY	1RYBS-MG 1RYBS-VY		1RYCB-MG 1RYCB-VY		1RYOB-MG 1RYOB-VY		1RYOC-MG 1RYOC-VY		1RYOD-MG 1RYOD-VY
	1RYB-WT 1RYB-LG 1RYB-TG	1RYBS-WT 1RYBS-LG 1RYBS-TG		1RYCB-WT 1RYCB-LG 1RYCB-TG		1RYOB-WT 1RYOB-LG 1RYOB-TG		1RYOC-WT 1RYOC-LG 1RYOC-TG		1RYOD-BO 1RYOD-LG 1RYOD-TG
	1RYB-VP 1RYB-DB 1RYB-DP	1RYB-VP 1RYB-DB 1RYB-BP		1RYCB-VP 1RYCB-DB 1RYCB-DP		1RYOB-VP 1RYOB-DB 1RYOB-DP		1RYOC-VP 1RYOC-DB 1RYOC-DP		1RYOD-VP 1RYOD-DB 1RYOD-DP

WALL SHELF			MINI WALL SHELF		OPEN MODULAR			OPEN W	ARDROBE
COLOR	CODE	(COLOR	CODE	COLOR	CODE		COLOR	CODE
	1RYOK-G			1RYOKM-G		1RYOMS-G	1		1RYOW-G
	1RYOK-IP			1RYOKM-IP		1RYOMS-IP			1RYOW-IP
	1RYOK-CG			1RYOKM-CG		1RYOMS-CG			1RYOW-CG
	1RYOK-EB			1RYOKM-EB		1RYOMS-EB			1RYOW-EB
	1RYOK-MG			1RYOKM-MG		1RYOMS-MG			1RYOW-MG
	1RYOK-VY			1RYOKM-VY		1RYOMS-VY			1RYOW-VY
	1RYOK-WT			1RYOKM-WT		1RYOMS-BO			1RYOW-WT
	1RYOK-LG			1RYOKM-LG		1RYOMS-LG			1RYOW-LG
	1RYOK-TG			1RYOKM-TG		1RYOMS-TG			1RYOW-TG
	1RYOK-VP			1RYOKM-VP		1RYOMS-VP			1RYOW-VP
	1RYOK-DB			1RYOKM-DB		1RYOMS-DB			1RYOW-DB
	1RYOK-DP			1RYOKM-DP		1RYOMS-DP			1RYOW-DP

UP	HOLS	STERY		A dura soft fa
		We provide an extension water-resistant fabric that you will find the r furniture.	s and vinyls to ensure	Please are mo
		Vinyls Hard wearing and water-resistant, leather-effect vinyls can be wiped clean which makes them a hygienic and practical option for healthcare environments.		
	OUTDOOR NDOOR	Call us to request your fabric swatch cards to see the fu choice available		

Please note:Cracking and stickiness on vinyl fabrics are known issues to fabric manufacturers.As furniture manufacturers, Pineapple cannot accept responsibility.

Fabrics		
durable option which combines the comfort of oft fabric with practical water-resistant properties. lease be aware, these fabrics re more susceptible to stains than vinyl.		
Call us to request your fabric swatch cards to see the full choice available		
and the second se		
	for ranges available	
Lo	ok out for ranges available dual fabrics	Although we offer a comprehensive range of fabric options, we can use customers' own fabric, or COM, if required.
		Check our statement of line pages at the end of each section for COM yardage information for each product.

			Order guide 218-221	
			Order guide 216-221	
+			Orr Plus Corner 90	
			Purl Plus 78	
			Reef Plus 94	
			Rock S4	
			$\rightarrow \text{Coffee tables} 134$	
			\rightarrow Dining tables 166	
			Rotomolded furniture 22-55	
			Rubus Plus 92	
			Ryno	
			\rightarrow Bedroom 48-53	
			\rightarrow Bench 42	
			→ Children's chair 36	
			→ Pedestal Table 38	
			\rightarrow Club chair 28	
			\rightarrow Coffee table 32	
Acumen		Contessa 110	\rightarrow Dining chair 34	
\rightarrow Coffee tables	136	Cumulus Plus	\rightarrow Dining tables 40	
\rightarrow Lounge	138	\rightarrow Coffee tables 132	ightarrow Lounge chair 30	
\rightarrow TV cabinets	140	\rightarrow Children's dining tables 160	ightarrow Stool 42	
\rightarrow Bedroom	184-191	\rightarrow Dining tables 158-161	ightarrow Tub chair 26	
\rightarrow Open	188	Desks 48, 176, 180, 184-189	Seal 100	
\rightarrow Bed	190		Scorpio	
Alpine	203	Dining chairs 34-37, 148-157, 163-167 Dining tables 38-41, 160, 169	ightarrow Anti-vandal mattresses 200	
Bean bags	108		ightarrow Collapsible mattress 198	
Beds	52, 190-197	Domus Plus62Doorne70	Side tables 130	
Bedroom	52, 190-197		Sigma Plus 80	
\rightarrow Bedroom cabinets	48-51, 176-189		Skye Plus 64	
\rightarrow Beds & headboards	40-51, 170-189 52, 190-197	Footstools 66, 72, 128	Snug Plus 72	
\rightarrow Mattresses	198-203	Fusion 148	Smile 118	
Boden	198-203	Harby Plus	Sofas 62-103, 112	
Bold		→ Noticeboard 142	Sovie 194-197	
Cadrega	144 116	→ Bedroom 176-181 Helix Plus 86	Stools 42, 66, 72, 129	
Cadrega Cascade/Plus	116		Tables	
Chairs	112-113	Hush 212 Korgen 104-107	ightarrow Coffee 32, 74, 133-137, 126-133	
\rightarrow Dining	34-37, 148-157, 163-167		ightarrow Dining 38-41, 160-167	
\rightarrow Lounge	26-31, 128	Liberty 96	Taurus 204	
\rightarrow Children's	20-31, 128	Magna Plus 82-85	Touch 150	
Children's furniture	38	Mattresses 198-203	TV cabinets 140	
\rightarrow Chair	00	Monza 162	Upholstery (Vinyls/Fabrics) 222	
\rightarrow Chair \rightarrow Tables	38 160	Neena 130	Vee 114	
		Nero 156	Xeon 153	
Coffee tables	32, 74, 132-137	Nightstand 48, 176, 182-189	Zen Plus 66	
Coda	98	Ohio Plus 74-77	Zen Plus Rocker 68	

NOTES	

	R	800.496.9324	Pineapple USA, 7105 19 Mile Rd, Sterling Heights, MI 48314
			Pineapple Canada, 210 James A. Brennan Road, Gananoque, ON K7G 1N7
Pineapple		inquiries@pineapplecontracts.com	Threapple Canada, 210 Sames X. Brennan Koad, Gananoque, ON K76 IN/
	in		

May 2023